

Notice is hereby given that a Meeting of the Colac Bay Community Development Area Subcommittee will be held on:

Date: Tuesday, 24 October 2017

Time: 6pm

Meeting Room: Colac Bay Hall

Venue: 14 Manuka Street, Colac Bay

# Colac Bay Community Development Area Subcommittee Agenda OPEN

#### **MEMBERSHIP**

ChairpersonLynley BarclayDeputy ChairpersonGraeme McKenzieMemberslan Brinsdon

Donna Cleaver Nathan Cleaver Juliana O'Connell

Councillor George Harpur

#### **IN ATTENDANCE**

**Committee Advisor** Alyson Hamilton **Community Partnership Leader** Simon Moran

Contact Telephone: 0800 732 732
Postal Address: PO Box 903, Invercargill 9840
Email:emailsdc@southlanddc.govt.nz
Website: www.southlanddc.govt.nz

Full agendas are available on Council's Website www.southlanddc.govt.nz

#### **Terms of Reference - Community Development Area Subcommittees**

Community Development Area Subcommittees are delegated the following responsibilities by the Southland District Council.

- Represent and act as an advocate for the interest of its community.
- Consider and reporting on all matters referred to it by the Southland District Council, or any matter of interest or concern to the Community Development Area Subcommittee;
- Maintain an overview of services provided by the Southland District Council within the community;
- Consider annual estimates for expenditure within the community and recommend these to Council;
- Communicate with community organisations and special interest groups within the community;
- Undertaking any other responsibilities that are delegated to it by the Southland District Council.

In addition to these activities, Community Development Area Subcommittees will consider how best to provide for our communities, and the people who live there, into the future.

Community Development Area Subcommittees will provide leadership by:

- Positively representing their community and the Southland District;
- Identifying key issues that will affect their community's future and work with Council staff and other local representatives to facilitate multi-agency collaborative opportunities.
- Promote a shared vision for the wider community of interest area and develop ways to work with others to achieve positive outcomes

Community Development Area Subcommittees will adopt a strategic focus that will enable members to:

- Provide local representation and guidance on wider community issues, initiatives and projects.
- Contribute to the development and promotion of community cohesion, by developing and supporting relationships across a range of stakeholders at a local, regional and national level.
- Take part in local community forums, meetings and workshops.
- Inform local residents and ratepayers on issues that affect them.

Community Development Area Subcommittees shall have the following delegated powers and be accountable to Council for the exercising of these powers.

#### **Engagement and representation**

- Facilitating the Council's consultation with local residents and community groups on local issues and local aspects of district wide issues including input into the Long-term Plan, Annual Plan, and policies that impact on the Board's area.
- Engaging with council officers on local issues and levels of service, including infrastructural, recreational, community services and parks, reserves and cemetery matters.
- Representing the interests of the community at Council, Committee or Subcommittee meetings when a motion under debate relates to a matter that the Board considers to be of particular interest to the residents within its community.
- Monitoring and keeping the Council informed of community aspirations and the level of satisfaction with services provided.

### **Financial**

- Approving expenditure within the limits of annual estimates.
- Approving unbudgeted expenditure for locally funded activities up to the value of \$10,000.

#### **Rentals and leases**

- In relation to all leases of land and buildings within their own area, on behalf of Council;
  - Accepting the highest tenders for rentals of \$10,000; or less per annum.
  - Approving the preferential allocation of leases where the rental is \$10,000 or less per annum.

#### Local assets and facilities

- Overseeing the management of local halls and community centres which are owned by Council and where no management committee exists. This will occur by way of relationship with officers of Southland District Council.
- Appoint a local liaison person responsible for community housing.

The Community Development Area Subcommittees can make recommendations to Council on:

#### **Assets and Facilities**

Annually providing feedback on any asset management plans or community services strategies
applicable to the community for which the Community Development Area Subcommittee is
responsible.

#### **Rentals and leases**

- In relation to all leases of land and buildings within their own area, on behalf of Council;
  - Recommending rentals in excess of \$10,000 per annum to the Group Manager Services and Assets.
  - Recommending the preferential allocation of leases where the rental is in excess of \$10,000 per annum to the Group Manager Services and Assets.

#### Contracts/Tenders

- Recommending tenders less than \$200,000 to the Group Manager Services and Assets.
- Recommending tenders in excess of \$200,000 to the Services and Assets Committee.
- Recommending tenders to the Services and Assets Committee where preference is not for acceptance of the highest tenderer,

#### **Financial**

- Recommending annual estimates to Council
- Recommending unbudgeted expenditure in excess of \$10,000 to the Services and Assets Committee.

#### **Local Policy**

- Considering matters referred to it by officers, the Council, its committees or subcommittees, including
  reports and policy and bylaw proposals relating to the provision of council services within the Board's
  area; and
- Making submissions or recommendations in response to those matters as appropriate.
- Appoint a local liaison person responsible for community housing.

The Chairperson of each Community Development Area Subcommittee is delegated with the following additional responsibilities:

- Approval of leases, rental agreements and the rollover of existing contracts under \$1,000;
- Engaging with Community Development Area Subcommittee members to make submissions to the Council on behalf of the Community Development Area Subcommittee where a submission period is outside of the Community Development Area Subcommittee meeting cycle. Where a Chairperson is unable to base a submission on a consensus among Community Development Area Subcommittee members, a Community Development Area Subcommittee meeting must be held.



### **TABLE OF CONTENTS**

ITEM		PAGE
PRO	CEDURAL	
1	Apologies	6
2	Leave of absence	6
3	Conflict of Interest	6
4	Public Forum	6
5	Extraordinary/Urgent Items	6
6	Confirmation of Minutes	6
REP	ORTS	
7.1	Council Report	15
7.2	Financial Report to Colac Bay Community Development Area Subcommittee for the year ended 30 June 2017	33
7.3	Strategic Framework 2018 - 2028 Long Term Plan	39
7.4	Local Budgets for the Long Term Plan 2018-28	47
7.5	Funding of urgent repairs to roof and ridge cap at the Colac Bay hall	69

### **UPDATES**

### 8.1 Chairperson's Report

Chairperson, Member Barclay, to report on activities with which she has been involved since the Subcommittee's last meeting.

### 8.2 Councillor's Report

Councillor Harpur to report on matters from the District Council table.



#### 1 Apologies

At the close of the agenda no apologies had been received.

#### 2 Leave of absence

At the close of the agenda no requests for leave of absence had been received.

#### 3 Conflict of Interest

Subcommittee Members are reminded of the need to be vigilant to stand aside from decision-making when a conflict arises between their role as a member and any private or other external interest they might have.

#### 4 Public Forum

Notification to speak is required by 5pm at least two days before the meeting. Further information is available on <a href="https://www.southlanddc.govt.nz">www.southlanddc.govt.nz</a> or phoning 0800 732 732.

#### 5 Extraordinary/Urgent Items

To consider, and if thought fit, to pass a resolution to permit the committee to consider any further items which do not appear on the Agenda of this meeting and/or the meeting to be held with the public excluded.

Such resolution is required to be made pursuant to Section 46A(7) of the Local Government Official Information and Meetings Act 1987, and the Chairperson must advise:

- (i) the reason why the item was not on the Agenda, and
- (ii) the reason why the discussion of this item cannot be delayed until a subsequent meeting.

Section 46A(7A) of the Local Government Official Information and Meetings Act 1987 (as amended) states:

"Where an item is not on the agenda for a meeting,-

- (a) that item may be discussed at that meeting if-
  - (i) that item is a minor matter relating to the general business of the local authority; and
  - (ii) the presiding member explains at the beginning of the meeting, at a time when it is open to the public, that the item will be discussed at the meeting; but
- (b) no resolution, decision or recommendation may be made in respect of that item except to refer that item to a subsequent meeting of the local authority for further discussion."

#### 6 Confirmation of Minutes

6.1 Meeting minutes of Colac Bay Community Development Area Subcommittee, 01 August 2017



# **OPEN MINUTES**

Minutes of a meeting of Colac Bay Community Development Area Subcommittee held in the Colac Bay Hall, 14 Manuka Street, Colac Bay on Tuesday, 1 August 2017 at 7.10pm.

#### **PRESENT**

ChairpersonLynley BarclayMembersIan Brinsdon

Nathan Cleaver Juliana O'Connell

Councillor George Harpur

#### **IN ATTENDANCE**

**Committee Advisor** Alyson Hamilton **Community Partnership Leader** Simon Moran



### 1 Apologies

Moved Member O'Connell, seconded Member Cleaver and resolved:

That the Colac Bay Community Development Area Subcommittee accept the apologies for non-attendance from Members McKenzie and D Cleaver.

#### 2 Leave of absence

Member O'Connell requested a leave of absence from the subcommittee meeting scheduled for October 2017.

Moved Chairperson Barclay, seconded Member Brinsdon and resolved:

That Colac Bay Community Development Area Subcommittee agree to the request for leave of absence from Member O'Çonnell from the subcommittee meeting scheduled for October 2017.

#### 3 Conflict of Interest

Member Cleaver declared an interest in item 9.1 – Colac Bay Hall repair work.

#### 4 Public Forum

#### Julie Guise

Mrs Guise addressed the meeting on the following issues;

- Expressed concern at lack of communication with Council regarding the Colac Bay Foreshore Road erosion issues
- · Council undertaking no maintenance work to the existing rock wall
- In regards to the boat ramp still no progress on ownership or maintenance of same
- · Need for the Community to retain assets

#### Carole Elder

Ms Elder addressed the meeting on the following issues;

#### Colac Bay Boat Ramp

Stated Environment Southland staff have advised that the Coastal Plan indicates ownership of the ramp is Southland District Council and that if the subcommittee acknowledge ownership of the ramp any costings for maintenance work will fall to the subcommittee.

#### · Resource consent

Stated Environment Southland staff have advised the resource consent lodged by the Southland District Council regarding the rock wall protection work is on hold due to further information being sought from the District Council. The existing rock wall has deteriorated further and requires urgent attention and upkeep.

 Drew attention to the concrete blocks situated at both ends of the eroded area of the Colac Foreshore Road and enquired as to who is paying for the blocks and



possible repositioning. Also the signage in the area requires either removal or repositioning. Staff to respond to Ms Elder.

· Picnic tables situated along the Foreshore require bolting down.

The Chair, Member Barclay expressed appreciation to Mrs Guise and Ms Elder for their attendance at the meeting and presentation to the subcommittee.

### 5 Extraordinary/Urgent Items

Moved Member O'Connell, seconded Member Brinsdon and resolved:

That the Colac Bay Area Subcommittee consider the following items as a matter of urgent business in order that a decision can be made before the next ordinary meeting, subject to Section 46A of the Local Government Official Information and Meetings Act 1987

Item 1: Colac Bay Boat Ramp Assessment

Item 2: Colac Bay Hall repair work

#### 6 Confirmation of Minutes

#### Resolution

Moved Member Cleaver, seconded Councillor Harpur and resolved:

That the minutes of Colac Bay Community Development Area Subcommittee meeting held on 30 May 2017 be confirmed as a true and correct record.

#### Reports

### 7.1 Council Report

Record No: R/17/7/15743

Simon Moran (Community Partnerships Leader) presented the report.

Mr Moran advised the purpose of the report is to provide an overview of key issues across the Southland District, as well as high level local issues from various Council units.

Mr Moran informed the report highlighted various issues of interest. Particular highlights included:

- Bonamia Ostrae Response
- Rural Fire
- District Facilities Project
- Service Delivery Scoping Project
- 2017/2018 Annual Plan
- 2018-2028 10 Year Plan
- Dog Registrations
- Open Spaces Strategy

Mr Moran advised It is important to recognise that the starategy will look at the priorities from a district wide perspective. He stated there is a risk that individual communities (including Community Boards and CDAs) may have a view on



priorities that is different to that which is established at the district level.

#### Tourism Infrastructure Fund

Mr Moran advised the \$102 million fund over four years is a boost for tourism infrastructure funding and recognises the real need some communities are facing as a result of booming visitor numbers.

Mr Moran explained that it appeared the criteria to apply to this fund is that Councils with debt are more likely to be able to access the fund than those with reserves.

#### Community Safety

Mr Moran advised earlier this year, the Government announced new investment in police. Of an extra 880 police to hit the ground over the next four years 140 are destined for rural and regional areas, a further 20 stations will have a 24/7 officer on duty and all 12 police districts are to receive more police over the four years. The Southern Region is to receive an extra 37 police on top of the 557 sworn staff already policing the Southern Region. The Southland Rural Police base is still to be confirmed.

#### Representation Review

Mr Moran advised stakeholder engagement will start to occur on the Community Governance Review and Representation Review and will be discussed at the Community Conversations in October and November.

#### Local Government Survey

Mr Moran advised the findings from this latest survey reinforce the need for the sector as a whole to continue to focus on looking at ways to lift its performance and to also engage with communities about the work that it does.

#### Colac Bay Hall Signage

Mr Moran informed the signage for the Colac Bay Hall was completed and installed in June.

### Colac Foreshore Road

Mr Moran advised Council engaged consultants MWH, who are now owned by a company called Santec, to prepare a report on the options for managing or retreating from the erosion on the Foreshore Road.

Mr Moran advised the report was received in draft and did not contain any information from NZTA about their stance on funding options. Mr Moran explained response has now been received from NZTA however there are some facts and figures in the report that Council want to verify with other parties. Mr Moran added Council are still working with Environment Southland on a consent application that will permit the Council to maintain the existing rock protection right along the town frontage. He commented this has been much more complex that Council had initially expected.

#### Resolution

Moved Member Cleaver, seconded Member Barclay and resolved:

That the Colac Bay Community Development Area Subcommittee:

a) Receives the report titled "Council Report" dated 19 July 2017.



#### 8.1 Chairperson's Report

The Chair, Member Barclay reported on issues with which she has been involved since the subcommittee's last meeting. Items included;

- Recent passing of Bruce Parry long standing member and identity of the Colac Bay community.
- Query regarding the proposed changing shed to be placed at the Surfies Corner, which was to be built at the time of the placement of the toilet. Member Brinsdon to follow-up with the local builder tasked for this work.
- Advice that some of the new picnic tables are not bolted to the concrete pad. Staff to follow-up on this matter
- The Chair raised the issue of the proposed kitchen upgrade at the community centre. The Colac Bay Progress League have indicated their support for this project.

Member Barclay presented a proposed kitchen plan provided by members of the Progress League in attendance at the meeting. Members noted there were no financial quotes supporting the plans.

In discussing this matter Members took into account the presentation from Mrs Guise and Ms Elder in the public forum section of the meeting in regards to the kitchen upgrade.

The subcommittee whilst discussing funding of the kitchen upgrade were also reminded that funding is required toward maintenance of a leaking roof in the vicinity of the fire place and urgent recladding work to the west wall scheduled for 2018/2019.

The Chair commented that the subcommittee will need to prioritise the work required to the Hall due to Colac Bay CDA having limited reserves.

#### 8.2 Councillor's Report

Councillor Harpur reported on issues from the council table which included;

- Draft Health and Safety Plan
- · Council tour of North East area of Council where topics discussed included;
  - > Halls costs vs benefit and Halls being underutilized
  - Heritage sites and Museums
  - Community Housing
  - Roading
- Tour of Environment Southland Emergency Management building
- Long Term Plan workshops

#### 9.0 Urgent Business

#### 9.1 Colac Bay Hall repair work

Member Cleaver declared an interest and took no part on discussions or voting on this matter.

Mr Moran advised the purpose of this item is due to urgent work required to the Hall



roof as it is leaking in the vicinity of the fire place and in the kitchen area.

Mr Moran informed Member Cleaver was initially tasked to investigate the scope of work required and whilst investigating the roof in the area of the flue noted the condition of the lean too section of roof required urgent attention as well as this was causing flooding issues in the kitchen area.

Member Cleaver subsequently provided a quote of \$8,864.99 (excl GST) which included removal of the existing fire place, frame up and cover with new iron and removal of existing old iron and flashings on lean to roof and replace with new building paper and iron.

Following discussion the meeting agreed that due to the urgency of the work required to the Hall roof the quote of \$8,864.99 (excl GST) from Member Cleaver be accepted and this unbudgeted expenditure be funded by way of the Hall budget and the Hall operating expenditure.

#### Resolution

Moved Chairperson Barclay, seconded Cr Harpur and resolved:

That the Colac Bay Community Development Area Subcommittee:

- a) Agrees to accept the quote of \$8,864.99 (excl GST) provided from Member Cleaver for urgent maintenance work required to the Hall and that this unbudgeted expenditure be funded by way of the Hall budget and the Hall operating expenditure.
- b) Requests staff present a retrospective report to the next meeting of the subcommittee confirming the scope of the Hall maintenance work required, confirming costings involved and the unbudgeted expenditure.

#### 9.2 Colac Bay Boat Ramp Assessment

Mr Moran advised the purpose of this urgent item is a follow-up from a request received at the previous meeting of the subcommittee requesting an assessment to be undertaken of the Colac Bay ramp with the view of advising costings and possible maintenance work required.

Mr Moran provided correspondence from Emtech Engineering confirming the request from the subcommittee in respect to the maintenance of the Colac Bay Boat Ramp and adjacent rock rip-rap protection.

The subcommittee noted Emtech has advised an on-site assessment will take half a day including travel time followed by desktop analysis of the data, photos and subsequent reporting and submitted a price including travel expenses of \$2,850 (excl GST).

Councillor Harpur confirmed Ward funding of this project. Members expressed appreciation to Councillor Harpur and requested staff advise Emtech to proceed with the Colac Bay Boat Ramp assessment report.

#### Resolution

Moved Cr Harpur, seconded Member Brinsdon and resolved:

That the Colac Bay Community Development Area Subcommittee:



a) Agrees that the quote from Emtech Engineering of \$2850 (excl GST) for an assessment of the Colac Bay Boat Ramp be accepted and that the Ward fund this project.

The meeting concluded at 8.35pm	CONFIRMED AS A TRUE AND CORRECT RECORD AT A MEETING OF THE COLAC BAY COMMUNITY DEVELOPMENT AREA SUBCOMMITTEE HELD ON TUESDAY, 1 AUGUST 2017.
	<u>DATE</u> :
	CHAIRPERSON:

# tem 7.1

# Colac Bay Community Development Area Subcommittee 24 October 2017



# **Council Report**

**Record No:** R/17/9/22793

Author: Simon Moran, Community Partnership Leader Approved by: Rex Capil, Group Manager Community and Futures

□ Decision □ Recommendation □ Information

#### **Chief Executive**

#### Civil Defence Review

- As noted previously Central Government have appointed a Technical Advisory Group to review the policy settings within which Civil Defence across NZ operates. The appointment of the Group follows on from a number of recent events in which questions have been asked about the effectiveness of the response.
- The Group which was appointed by Government to carry out the review has now completed its engagement and consultation with local government. Their engagement process has included attending local government sector meetings and the LGNZ Conference, as well as individual meetings across the country.
- The Group is on track to provide an interim report to the Minister of Civil Defence. It is expected that the report will contain a number of recommendations on how the current system can be improved. It can be expected that this will include a strengthening of regional capability and the setting of defined standards that will need to be maintained.
- 4 Officers will continue to monitor the review as it proceeds and report on any outcomes of significance to Southland.

#### Southland Regional Development Strategy (SoRDs)

- It was intended that the Statement of Proposal to form a new Southland Regional Development Agency as a council controlled organisation would be released at the beginning of August.
- The release of the consultation document had to be delayed, however, while the Invercargill City Council (ICC) worked through a process to determine whether they needed to amend their Long Term Plan prior to providing for the formation of the proposed new Agency.
- The delay was disappointing given that ICC could have considered and resolved the issue several months ago as occurred with the other Councils. The proposal was subsequently released in early September and submissions closed on October 2<sup>nd</sup>.
- 8 Submissions received will be considered by a Joint Committee of the four Councils. Following their deliberations the Committee will prepare a report and recommendations to be considered by each of the four Councils individually.
- The use of the Joint Committee approach will streamline the community consultation exercise and ensure that there is a common set of recommendations provided back to each of the Councils.

#### **Biodiversity**

10 LGNZ has recently released a 'think piece' report on the future of biodiversity management. The report identifies a need to clarify the roles and responsibilities of the different agencies involved, such as local government, the Predator Free 2050 project and community organisations. It also calls for the setting of a clear overall biodiversity goal and plan to achieve it.

- 11 The report makes five recommendations for change:
  - The need for strong leadership and clarity of roles and responsibilities;
  - The need to agree where we should focus our efforts at national, regional and local level;
  - The importance of a national plan and delivering joined-up action across all players;
  - The need to understand what success looks like, and how to measure it; and
  - The need for modern, fit-for-purpose frameworks, including legislation, to help to achieve our goals.
- The document is intended to stimulate debate on the issues relating to biodiversity management and how they might best be addressed. A copy of the document is available on the LGNZ website (www.lgnz.co.nz).

#### **Climate Change Issues**

- On 27 July 2017 the Parliamentary Commissioner for the Environment, Dr Jan Wright, released her report titled, *Stepping stones to Paris and beyond: Climate change, progress, and predictability*. In her report Dr Wright emphasises that climate change requires a cross-party response that outlives governments.
- 14 The reports key recommendations include:
  - Development of a Climate Change Transition Bill that contains at least one greenhouse gas emissions target and a requirement for it to be met;
  - That the Minister for Climate Change Issues sets five-yearly carbon budgets, and prepares policies and proposals to enable those budgets to be met;
  - Establishment of an independent Climate Change Commission to advise the Minister on setting carbon budgets and report on progress towards meeting those budgets; and
  - A requirement that officials prepare and publish five-yearly risk assessments of the impacts of climate change on New Zealand.
- Earlier this year the Government asked the Productivity Commission to undertake an inquiry into how New Zealand can maximise the opportunities and minimise the costs and risks of transitioning to a lower net-emissions economy. Under the Paris Agreement, New Zealand has committed to reduce its emissions by 30% below 2005 levels by 2030, and under the Climate Change Response Act 2002, has committed to reduce them by 50% below 1990 levels by 2050.
- The purpose of the inquiry is to "identify options for how New Zealand could reduce its domestic greenhouse gas emissions through a transition towards a lower emissions future, while at the same time continuing to grow incomes and wellbeing".
- 17 As part of its inquiry process the Commission has recently released an Issues Paper for public consultation. The paper outlines the context for the Commission and is focused on two broad questions:
  - What opportunities exist for the New Zealand economy to maximise the benefits and minimise the cost that a transition to a lower net-emissions economy offers, while continuing to grow incomes and wellbeing?

- How could New Zealand's regulatory, technological, financial and institutional systems, processes and practices help realise the benefits and minimise the costs and risks of a transition to a lower net emissions economy?
- At a national level 48% of NZ greenhouse gas emissions come from agriculture and a further 40% from energy usage for industry, transport and electricity generation. Given the dependence that Southland has on the rural sector the issues related to greenhouse gas emissions are clearly of interest to this region.
- 19 A copy of the issues paper is available on the Productivity Commission website (www.productivity.govt.nz). Submissions needed to be lodged by 2 October 2017.

### Freshwater National Policy Statement

- 20 On 9 August 2017 Central Government released its revised Freshwater National Policy Statement (NPS).
- 21 The new NPS, which must be given effect to through regional council planning documents confirms the previously announced national target of 90 per cent of rivers and lakes being swimmable by 2040.
- Regional Councils are now required to set targets for their contribution to the overall national goal by March 2018. They are also required to develop targets for each lake and river across the region. Progress in achieving these targets must then be reported against every five years.
- 23 The revised NPS is obviously of significant interest to this Council in its role as an infrastructure provider and community leader.

#### **Future of Local Government**

- At the end of the recent LGNZ annual general meeting outgoing President, Lawrence Yule outlined what he saw as being the key challenges for the sector to grapple with in the next few years. They included:
  - The speed of change within the sector needs to increase to reflect the reality of the world in which we live.
  - Shared services haven't gone into major service delivery areas anywhere in NZ and they need to.
  - Look internationally at other models and how they do things. There is a lot to be learnt by looking at other models including Australia.
  - Be transparent in the work we do.
  - Create a centre of excellence for the 3 waters.
  - Climate change and protection of the environment are important mainstream issues which the sector needs to grapple with.
  - The sector needs to determine what might constitute appropriate service delivery models if amalgamations aren't appropriate. The sector needs to deliver sizeable efficiency gains to meet the challenges that lay ahead.
- 25 There are a number of useful messages for all local authorities to consider from the challenges outlined above.

#### Milford Opportunities Project

- 26 Central Government have now formally approved the business case and terms of reference for the Milford Opportunities Project. A formal funding agreement is now being finalised with the Ministry of Business Innovation and Employment (MBIE).
- Work is underway to confirm the members of the proposed project governance group and organise their first meeting.

# **Customer Support**

To assist with training for our customer support staff new Call Monitoring technology has recently been installed successfully. Customers are notified that their calls may be monitored for training purposes when they call 0800 732 732. We will be working with staff over the next six eight months to establish call quality standards.

### **Library Services**

- Our Winton library is running the "Stepping UP Free Computer Training" programme, which has been a huge success. With up to a four week waitlist for customers to join the courses, we have demand for the program across the district.
- Modern library services are more than books connecting people with information and technology. This means we can support our Southland residents with the challenge of the digital age we live in. The Winton library is also refreshing the DVD collection for customers and have seen issues rise from, on average, two per week to now 32 per week. New titles will continue to be provided and will be reviewed across the District longer term.

#### **Customer Service Delivery Scoping Project**

- 31 The purpose of this project is to consider how Council delivers its front line customer support services for each of the District's communities.
- 32 The objectives of this project are:
  - to consider the types and levels of services required;
  - to determine how these services might best be delivered;
  - where they could most effectively and efficiently be delivered from; and
  - who should deliver these services, including looking at shared service options.
- The project objectives also include consideration of how Council manages user expectations, what capital and operational expenditure resource allocation needs to be considered to deliver the "ideal" solution and what is a realistic time frame to deliver said solution.
- 34 The scope of works planned includes:
  - A community and business survey;
  - Demand analysis for each area office and library; and
  - Key stakeholder engagement including geographical and sector based engagement.

#### Services and Assets

#### Forestry (IFS)

- Harvesting has continued at Ohai, with 9,500 tonnes harvested to date for the year, generating \$1M in income. The 2017/18 logging target is 43,584 tonnes. There will be no further harvesting until the last quarter in the year.
- In conjunction with the completion of Council's annual report the forestry asset (timber value) has been revalued at 30 June 2017 to \$13.179M, which is up \$0.8M on last year.

## Strategic Water and Waste

#### Three Waters Review

- 37 The Government established an inquiry into the issues relating to the contamination of the Havelock North Water Supply last year.
- 38 Stage 1 of the inquiry addressed matters relating directly to the Havelock North water contamination incident and the response to that incident. The stage 1 findings were released in May and included:
  - Contamination of drinking water was confirmed as the source of the outbreak.
  - Contamination is understood to have arisen from inundation of neighbouring paddocks, resulting in water from a pond entering the aquifer around 90m from the bore identified as the source.
  - Failings on the part of both the District Council and Regional Council, although not directly responsible for the outbreak, were definitely a contributing factor.
  - Lack of contingency planning by the District Council.
  - Failure of technical advisers to adequately assess and report on security of bore heads.
- Water and Waste staff are currently working through understanding the implications of the findings in relation to the 12 community water supplies for which Council has responsibility.
- 40 Stage 2 of the Inquiry is addressing the broader systemic issues and will provide recommendations about managing water supplies across New Zealand. It will examine the existing statutory and regulatory regimes involved in delivering drinking water to see if improvements can be made. Stage 2 of the Inquiry is now due to be reported back by 8 December 2017. This stage will contain recommendations that will be of significance for all local authorities.
- In late July Central Government announced a review of the way in which water, wastewater and stormwater (3 Waters) are managed by local government. The review, which is to be conducted over the next 18 months, is to assess whether "local government practices and system oversight are fit for purpose".
- The review will initially focus on areas related to financial incentives; asset management practices; and compliance and monitoring but it is also expected that the review will provide a basis for consideration of possible future reform options.
- It can be expected that the outputs from this review, along with the recommendations relating to broader sector performance that will come from phase 2 of the Havelock North Water Inquiry report will provide a basis for future government decision-making about possible reform of the water sector. The need for change in these areas has been signalled for some time. LGNZ has,

for example, been advocating for the introduction of a sector led co-regulatory regime in an attempt to improve current management practices.

## Te Anau Wastewater Discharge Project

- At its 17 May meeting Council instructed officers to proceed with the development of a business case for the Kepler option based on the consent option. Officers were also asked to include in the business case an option based on changes to the irrigation area and with an improved level of treatment.
- Work is being progressed to develop a draft business case in line with the resolutions passed by Council. At this stage officers expect to have a first draft completed in October. It will then need be presented to the Te Anau Wastewater Project Committee and the Finance and Audit Committee for comment as well as Council.
- In parallel with development of a business case for the Kepler option Council also asked for work to be completed to develop criteria and a process via which it might be able to identify possible alternative land disposal sites.
- The criteria developed were presented to the Te Anau Wastewater Project Committee at a meeting on Friday 11 August 2017. Following that meeting the criteria have been publicly advertised and an expression of interest process has been commenced. It is intended that information relating to any blocks of land identified through this process will be able to be presented to Council at the time that the Kepler business case is put forward for consideration.

### Land and Water Plan Implementation

- Under the National Policy Statement for Freshwater Management (NPS-FM) water quality and quantity are to be maintained and improved, and any over allocation to be phased out over time. Environment Southland is required to set environmental limits by 2025, with all 'communities' required to meet those limits in due course. They are progressing this work via their proposed Water and Land Plan.
- To assist with addressing the impacts of these changes on local authority infrastructure Environment Southland have formed a Three Waters Officer Working Group. The objectives of the Group are to work through the implications of the new freshwater standards, develop an agreed approach to the re-consenting of local authority infrastructure and ensure that the organisational objectives are aligned.
- Council staff, consultants and legal counsel prepared evidence and presented at a hearing in September where submissions on the proposed Water and Land Plan were heard. Evidence was prepared in conjunction with both Gore District and Invercargill City Councils given that the range of issues arising from the plan are likely to have an impact on each Territorial Local Authorities.

#### **Roading Contracts**

- Council has recently been through a process to tender its roading reseal work for a three year period. Downer were the successful tendering party and will have responsibility for the resurfacing of approximately 3,000,000 m2 of urban and rural roads across the district over the next three years.
- Council has also recently granted approval for a project to replace all street lighting in the District with new LED lights. The use of LED lighting will deliver electricity and financial savings for Council.

Council has also recently completed tendering of its roading professional services contract, which has up until now been held by MWH. The contract for the core services component of these services, which covers asset management, pavement renewal capital works, reseal programmes, maintenance intervention strategies, network controls and network safety has been awarded to Opus.

# **Community and Futures**

#### Corporate Performance Framework Project

- 54 Council is progressing the development of a Corporate Performance Framework to support stronger business planning and performance management practices within the organisation.
- 55 The overall aims of the framework include:
  - To align Council's intended direction to outcomes delivered by teams and individuals, providing a strategic 'thread'.
  - To provide a comprehensive planning and reporting regime, supporting strong performance management.
  - To link externally focussed deliverables to internal business support.
  - To design a suite of documents that will support the ongoing operation of the framework.

### **Community Futures 2040 Project**

- Work is now underway with a research and data analysis project needed to assist Council to work strategically and shape the future development of the District.
- In essence this project and the three sequential research pieces of work identified will be concerned with answering broad questions about community (social) and economic conditions in the District and its communities. Principally these are:
  - 1. Where are we now?
  - 2. Where are we heading?
  - 3. Where do we actually want to be?

The three main elements included in the first phase include –

- 1. Situational Analysis current social and economic conditions in the District as a whole and its principal communities of interest. These datasets will include amongst others information on employment, GDP, Business Units, Population, Education, Beneficiaries, Tourism, Income, External Migration, Building Consents and Home Ownership.
- 2. Trend Analysis analysing changes during the past decade and analysing the strengths and weaknesses (in terms of the direction in which key economic and social indicators are moving and by relating the indicators for the District with an agreed national benchmark) of the District and communities
- 3. Identification of core industries including analysis of the tourism sector to identify and shine a light on the industries that drive the local economy by assessing each industry according to various criteria.

Phase 2 – Where we are heading? – Comprises two elements –

- 1. Projection of future employment and population under BAU scenario
- 2. Future industry growth and decline in particular to understand why certain industries are likely to grow or decline, rather than simply being presented with forecasts that they will grow or decline. Knowledge of why particular industries are likely to grow or decline will enable Council to determine the areas in which there is scope for strategic action to address the issues and develop the opportunities.
- On completion of phase 1 and 2 Council will consider the results of this work to then determine the next steps.

#### **Welcoming Communities**

- In late December 2016 the Ministry of Business, Innovation and Employment (MBIE) approached Council to seek support for the Southland District Council to jointly participate in the Welcoming Communities programme. Funding was officially approved in June 2017 by the Ministers of Immigration and Finance to develop and implement a two year pilot programme called Welcoming Communities Te Waharoa ki nga Hapori.
- Welcoming Communities is established under the auspices of the New Zealand Migrant Settlement and Integration Strategy and the New Zealand Refugee Resettlement Strategy. It is set up by Immigration NZ alongside the Office of Ethnic Communities and the Department of Internal Affairs, with support from the Human Rights Commission.
- The programme aims to encourage and support local councils and communities to play a leadership role in welcoming newcomers. This is a change in emphasis from earlier settlement initiatives that have focused on supporting newcomers rather than equipping the receiving communities to be welcoming. This innovation recognises that achieving good settlement outcomes requires a partnership between newcomers and the community they settle into. This partnership in turn needs to be supported by local businesses, and the public as part of the social license underpinning immigration.
- The pilot programme objectives include:
  - To proactively foster an environment of belonging and participation at the local level for both newcomers and receiving communities and in doing so contribute to protecting and enhancing social cohesion and cultural vibrancy.
  - To increase social and economic capability and resilience for newcomers and members of the receiving communities.
  - To contribute to the ability of businesses to attract, welcome and retain the skilled people they need to prosper.
  - To contribute to economic growth that benefits the participating regions New Zealand as a whole.
- With this in mind, the programme is intended to involve local government as part of its broader mandate to ensure their communities are resilient and well-functioning. Local government has an interest in making their communities as attractive to live and work in as possible for newcomers. This includes making it a positive environment for newcomers to stay and belong.
- 64 The Southland Pilot Programme has established a Southland Welcoming Communities Governance Group made up of an elected representative from each of the three local

authorities, a board representative from Community Trust of Southland, a representative from MBIE and an Iwi representative. Cr Julie Keast is the Southland District Council representative on the Southland Welcoming Communities Governance Group.

### Annual Report 2016/2017

The Annual Report for the year ended 30 June 2017 was adopted at the Council meeting on 27 September. The Annual Report outlines what was achieved during the 2016/2017 year compared to what was programmed in the LTP and Annual Plan for that year, both in terms of activity service delivery and financial performance.

#### Long Term Plan (LTP) 2018-2028

- Work is continuing on the preparation of the draft 2018 LTP with a significant amount of work to be progressed over the coming months. Officers are working through the detail of the programme at the moment to finalise budgets and supporting information which feed into the LTP. The aim is to have a draft of the supporting documents and final budgets for confirmation by Council in mid-December so that the Consultation Document can be prepared and audited in late January 2018 before being adopted by Council in February for consultation.
- 67 The key work currently underway related to the LTP includes:

#### Activity Management Plans

The first Council workshop was held in early August to discuss the issues identified from the draft Activity Management Plan (AMP'S) and budgeting process. The AMP's underpin a lot of the thinking and detail of what Council is planning for the next 10-30 years.

There were further AMP workshops September for the remaining activities. Budgets for the LTP 2018-2028 will now be finalised and used to prepare estimates reports (local and district) with prioritisation and options to be considered by Council and Community Boards/CDAs over the next two months.

#### Key Performance Indictors (KPI)

Workshops with officers and committee chairs are being held to review the KPI's which the Council uses to monitor its performance. The objective is to identify a series of indicators which clearly link to the Council's strategic objectives and provide meaningful performance information to management, elected members and the community about the benefits of the services provided.

The outcomes from these workshops will be used to agree KPI's which will be included in the AMPS and LTP and reported on from 1 July 2018.

#### Local Electoral System Update

- The Council is required to consider which electoral system it will use for the next local authority elections which will be held in 2019. A report was presented to Council in September seeking a decision on whether to use the First Past the Post (FPP) or Single Transferable Voting (STV) electoral system. In the past Council has used FPP.
- Both systems have advantages and disadvantages. For FPP advantages are what is seen as the simplicity of the process including the way votes are cast, counted and announced. Disadvantages relate to the results of the election including the generally 'less representative' nature of FPP councils, the obstacles to minority candidate election and the number of wasted votes.

- The advantages of STV include that it potentially achieves broad proportionality in multimember wards, majority outcomes in single-member elections, more equitable minority representation and a reduction in the number of wasted votes. Disadvantages relate to the public being less familiar with the system and possibly finding it harder to understand, matters of process such as the way votes are cast and counted and the information conveyed in election results.
- Following the Council decision to retain FPP a public notice was placed in the newspaper advising of the right to demand a poll on the electoral system to be used. Five percent of electors are required before a valid poll can be received that amount is approximately 994 valid signatures three months are provided get the signatures. This would need to be received by 21 February 2018.

### Community Governance Review Update

- A Project Plan has been prepared for the Community Governance Project and Representation Review. The Elected Representative Working Group comprising the Mayor, three Councillors, two Community Board Chairs, and two Community Development Area Subcommittee Chairs. This Working Group will continue to meet throughout the project.
- A community engagement plan is being prepared. While preliminary consultation is not mandatory for a Representation Review it is recommended good practice. The Community Governance Project has been underway for 18 months and will input into the Representation Review. The Council is keen to encourage groups within the district to have discussions within their own networks. The topic will be a focus for the next round of community conversations. Meetings will also be arranged for members of Community Boards and Community Development Area Subcommittees.
- The aim is to encourage a discussion prior to the formal consultation period about what a relationship between Council and its communities might look like. We want to encourage the public to think about where their communities of interest are and acknowledge that they may be different depending on whether it is for school or work or sporting activities. We also would like the public to start thinking about the number of people needed to represent their communities both at a local level and what does local mean and at the district level.
- The aim is to enhance community and individual involvement or influence so that the Council Governance structures are fit for the future and fit for purpose.
- We are preparing for a report with a proposed model/initial proposal to be informed by the Community Governance Review to go to Council and then out for consultation in April 2018. The actual date will then specify the remaining dates as set down in the Local Electoral Act 2001. Following the consultation period, hearings will be held and a final proposal considered and sent to the Local Government Commission (the Commission). It is likely that this will occur in June/July. At that point there will be an opportunity for appeals and objections to be considered by the Commission who will make the final decision.
- 78 This process does not provide for reorganisation or amalgamations with other Councils there are other provisions in the Local Electoral Act for that.

#### Residents' Opinion and Satisfaction Survey

Council conducts a Residents' Opinion and Satisfaction Survey every three years. It recently conducted the latest version of this survey which provides useful feedback to Council on residents; perception of Council services. The survey purpose is

- To measure and monitor residents opinions and satisfaction levels and to assist in providing effective services
- The outcome of the survey is used to measure progress towards the key performance indicators identified in Council's Long Term Plan
- The survey results are also used by SDC to identify areas for improvement for activity managers.

A link to the survey and the five ward reports is available on the council website:

http://www.southlanddc.govt.nz/my-council-/plans-and-reports/residents-satisfaction-and-opinion-survey/

#### Community Leadership Plans

- In March/April a number of workshops were held with Council's Community Boards and Community Development Area Subcommittees (CDA's) to start the development of Community Leadership Plans. The initial focus was on gaining an understanding of the future vision and direction of individual communities and the district as a whole for the next three, 10 and 30 years.
- The next phase of this process is to run similar workshops with key stakeholders within the community by the end of the calendar year. Following this, phase three will involve a much wider discussion with communities as a whole to gain their thoughts on the future of their townships and District. This will be undertaken by June 2018. The Community Leadership Plans are something to be owned by our communities, and generate a way of working together that guides the future direction of the Southland District.

#### **District Tour**

- In July the District Councillors continued with their Southland Tour, and spent a day in the South Eastern area of the District. Councillors had the opportunity to view local and District projects, as well as spend time with the Edendale/Wyndham Community Board Chair and Operations Managers of the Catlins Sealing project. Key themes discussed by Councillors throughout the tour included Community Housing, Freedom Camping and Tourism, District Facilities, the upcoming Representation Review, Ease of Doing Business, Museums, and declining populations and opportunities for small communities.
- 83 Later in the year the Southland District Tour will continue with Councillors spending time in the Northern Central area of the District.

#### Stewart Island Wharves Report

- Council received the report Stewart Island Wharfing Provision; Community and Stakeholder Engagement. This report was commissioned to gather the views of the community and stakeholders around the future ownership, management and development of wharves on Stewart Island following an indication from South Port that they want to exit the ownership of (or close) the Golden Bay wharf given that it is in a poor condition and in urgent need of replacement.
- The Golden Bay wharf is of strategic significance to the Stewart Island tourism and aquaculture industries. It currently provides water taxi access to Ulva Island, which is visited by over 23,000 people each year and is also used by cruise ship tenders. A number of recommendations relating to the governance, funding, management and ownership of the wharves on Stewart Island have been made in the Stewart Island Wharfing Provision report.

#### Stewart Island Community Planning Project

The Ministry of Business, Innovation and Employment (MBIE) have approved financial support for a Council led community planning process on Stewart Island. The project, which follows from the Bonamia Ostreae response, will essentially enable Council to 'fast track' the Community Leadership Plan process for Stewart Island. Having the Plan developed will provide a clear strategic view on what is needed to take that community forward into the future. This will be of assistance to both Council, the local community and other agencies.

#### **Bylaw Reviews**

- 87 Council has been consulting on a proposed amendment to the Freedom Camping Bylaw for Lumsden. Some 150 submissions have been received with a wide diversity of views expressed. A date for hearing those who wish to be heard by Councils is yet to be determined, however they are likely to be in October and will be heard by all of Council.
- 88 Council has also begun a review of its Water Supply, Stormwater Drainage and Wastewater Drainage Bylaws. At its 6 September meeting Council approved their notification for community consultation which closed on the 9<sup>th</sup> of October.
- 89 Officers are also beginning preliminary consultation to identify possible amendments to the Stewart Island/Rakiura Visitor Levy Policy and Bylaw. If amendments are to be made, it is likely a proposal will be put out for consultation early next year.

#### Lumsden Railway Precinct Upgrade

- An application to the MBIE Tourism Infrastructure Fund for a grant to assist with the costs associated with the Lumsden Railway Precinct Upgrade has been submitted.
- The scope of works include an upgrade of the toilet and carparking facilities. The Services and Assets Committee has recommended to Council that unbudgeted expenditure for these projects be approved subject to the Lumsden CDA agreeing to co-fund 50% of the local project. The CDA has agreed to this with the Mararoa Waimea Ward also contributing \$5,000.

#### **Southland District Story**

- Ouncil's new Southland District Story was presented to community board and CDA members at a series of meetings in September and launched publicly on 2 October.
- 93 It was also presented to our key shared services Wastenet, Emergency Management and Venture Southland, and our contractors. Communications staff are working on pulling all the elements together for the public launch, including the final signoff on building signage and district signage. Part of the story will be standardisation of signage for Council facilities and reserves and this will happen after 2 October.
- The rebranding project is Council's first since its formation in 1989. It is a major project designed to ensure Southland District Council is best positioned to meet the challenges of our rapidly changing social and economic landscape, while building on the values and standards that have earned Council its reputation for reliability.
- 95 Council's brand values are: leadership, honesty, responsibility, working together, pride, innovation, respect and service.

#### Open Spaces Project Update

Ocuncil currently has an Open Spaces Strategy which sets out a strategic direction to guide the provision of and planning for, and the consistent management and maintenance of reserves and open spaces within Southland District, to meet current and future needs.

- 97 Increasing visitor numbers and shifting demographic/recreational trends are changing who, how, where and why people use (or do not use) Southland District's open spaces and associated facilities.
- Ouncil is looking to move towards a more strategic and co-ordinated approach to its open space management to ensure residents and visitors have a good experience when using open spaces. The aim is to create pride from a local resident's perspective, maintain and improve the reputation of the district as a visitor destination, and potentially support the development of new economic opportunities in the District.
- This will require Council to move towards a "people, places and spaces" approach versus an infrastructure-focussed approach. It will also require Council to consider what is needed to deliver a better result district-wide and what this means in terms of management, consistency of level of service and funding requirements/mechanisms.
- As a result there is need to determine whether the Council's existing open spaces are capable of meeting the expectations and demands being placed on them by users now and in the future.
- 101 To achieve this, Council is seeking to assess the situation and better understand:
  - what is currently being provided in open spaces/facilities and the experience from a user's perspective;
  - how this compares to what users expect (in particular for visitors);
  - how user demand and expectations are expected to change in the future;
  - what this means for Council in terms of what open spaces/facilities should be provided where, for whom and to what level/standard;
  - what the priorities are and what needs to be done to address any gaps/issues;
  - what level of expenditure/funding is needed and options for how this should be funded.

### **Environmental Services**

#### Waituna Partnership

- The Waituna Lagoon is one of the best remaining examples of a natural coastal lagoon in New Zealand, and is unique in the Southland region and to New Zealand. From time to time, the lagoon has been mechanically opened to the sea initially for fish passage and latterly to help manage drainage for surrounding farms. Waituna Wetland is a taonga (treasure of high significance) to Ngāi Tahu and was formally recognised by a Statutory Acknowledgement under the Ngāi Tahu Claims Settlement Act 1998.
- Historically, the lagoon was surrounded by peat bog wetland, the drainage from which gave the lagoon its characteristic clear brown stain. In addition, it is highly valued for its aesthetic appeal, its rich biodiversity, duck shooting, fishing (for brown trout primarily), boating, walking, and scientific values.
- 104 The Waituna Partners' Group has recently been successful in gaining \$5 million of funding from the Government's Freshwater Improvement Fund to further the work already underway in the Waituna catchment.
- The Partners (Environment Southland, Department of Conservation, Southland District Council, Te Runanga o Awarua and Te Rūnanga o Ngāi Tahu) have been working together in since 2013,

and in conjunction with Living Water (Fonterra's 10-year partnership with the Department of Conservation), have agreed to contribute significantly in terms of cash and in-kind support to continue the programme. Over the next few months the Group will be further developing the work programme and providing more detail as required by the fund criteria.

#### Predator Free Rakiura

- 106 Council has been part of the Predator Free Rakiura Governance Group for several years. A recent meeting of the Governance Group was held in early August, which was a very useful stocktake of where the Group is at.
- 107 DOC is commissioning social research on Rakiura in September, in order to seek to better quantify the community appetite for predator-free initiatives and how these may be best structured to achieve community buy-in and progress.

### **Building Control**

There has been an unexpected upsurge in activity issuing 107 consents in July, this was up from 94 for the same period last year. The past three months have recorded an increase in activity when compared to the same period as last year.

#### **Environmental Health**

#### Smoke Pollution in Winton

Staff are working with the Winton Community Board concerning the level of smoke pollution in the town that is being monitored by Environment Southland. It is proposed to do a community survey presenting the facts to the community and options available.

#### **Animal Control**

#### New Fee Discounts

- 110 The new fee discounts were introduced in July this year.
- Immediate benefits have been an increase in dogs being microchipped, fewer infringements being issued (with the new use of warning letters that are recognised in the responsible owner discounts), and fewer wandering dogs and attacks.

#### Resource Management

# New Zealand Transport Agency (NZTA) Notice of Requirement to Designate Land for State Highway Purposes

- Appointed Commissioner Mr Allan Cubitt considered this matter at a Hearing on Wednesday, 16 August 2017. The Commissioner recommended that the requirement to designate the SH 1 realignment at Edendale be confirmed and that conditions be imposed.
- 113 The NZTA has advised it accepts the recommendation in whole. Accordingly a copy of the decision has now been served on submitters and landowners this appeal period will close early October 2017.

#### Rakiura Heritage Centre

An approved resource consent was issued for the Rakiura Heritage Centre on Stewart Island. Project plans are being developed for some landscape, heritage and climate change work streams. Once these plans have been formulated they will be reported to the Regulatory and Consents Committee for endorsement.

#### **Venture Southland**

### Tumu Toka Curioscape

- The South Catlins Charitable Trust is pleased to advise that the build of the natural heritage centre, to be named Tumu Toka Curioscape, is progressing to schedule. The building is now closed in and heavy machinery works have been completed.
- The Trust have been working with branding agency Swordfox to give the centre a strong visual identity and are close to having a final logo developed. The centre name of 'Tumu Toka Curioscape' uses the Maori name for Curio Bay 'Tumu Toka' with the word 'Curioscape' a play on the Curio Bay name, the idea of visitors being 'curious ' to learn more, and the importance of the natural land 'scape'. In the next few weeks Swordfox will also start to develop a new website to promote the centre to visitors.
- The Gibson Group who are developing the interpretation are currently finalising content and working on the finer details of the exhibition. They have just completed 8 days of filming in order to create the film experience that will be part of the centre and the mobile app that will support visitors exploring the outdoors. In November a team from the Gibson Group will be in Curio Bay for 3 weeks to install the exhibition so it's ready in time for the planned opening in December 2017.

# **People and Capability**

- In July 2017, Council approved the Health and Safety Plan 2017/18, this included a commitment to care for the wellbeing and safety of our people and those who interact with us.
- 119 An action plan has been developed. There are five key focus areas including completing the implementation of the Health and Safety Framework, critical risk, health and safety participation, incident management and measuring and monitoring.

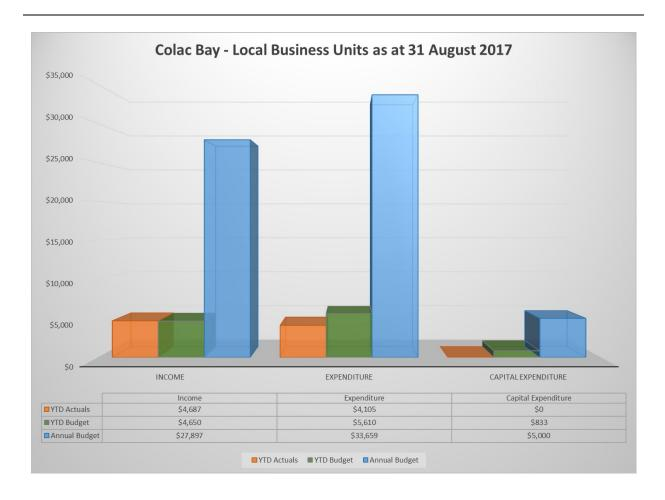
# **Colac Bay**

#### Boat Ramp

Emtech Engineering has undertaken an assessment of the structure and are finalising the report at the time of writing. An update will be provided to the CDA at the meeting.

#### **Finance**

121 Income and expenditure for the Colac Bay CDA are on track and within expected levels.



	Colac Bay - Business Units as at 31 August 2017									
		Income			Expenses			Capital		
				Budget Full	Expenses		Budget Full			Budget Full
BU Code	Business Unit	Actual YTD	Budget YTD	Year	YTD	Budget YTD	Year	Actual YTD	Budget YTD	Year
22707	Street Works - Colac Bay	\$1,331	\$1,366	\$8,194	\$1,756	\$2,019	\$12,111		\$833	\$5,000
22713	Colac Bay- Stormwater Drainage	\$136	\$136	\$818	\$54	\$136	\$818			
22728	Beautification - Colac Bay	\$1,315	\$1,315	\$7,888	\$0	\$1,315	\$7,888			
22746	Playground - Colac Bay	\$417	\$417	\$2,500	\$515	\$669	\$4,014			
22750	Hall - Colac Bay	\$1,488	\$1,416	\$8,497	\$1,780	\$1,471	\$8,828			
	Total	\$4,687	\$4,650	\$27,897	\$4,105	\$5,610	\$33,659	\$0	\$833	\$5,000

		Res	serv	e B	alan	ces	- An	nua	l Pla	an			
Colac Bay	Opening Balance	Current Budget	Forecast Budget	2018/2019	2019/2020	2020/2021	2021/2022	2022/2023	2023/2024	2024/2025	2025/2026	2025/2027	2027/2028
Community Centre													
Operating Comm Centres Colac Bay - OPR Total Community Centre Operating	10,420	10,814	10,814	2,374	2,431	2,491	2,553	2,618	2,685	2,755	2,755	2,755	2,755
	10,420	10,014	10,014										
Total Community Centre Balance <b>Local</b>	10,420	10,814	10,814	2,374	2,431	2,491	2,553	2,618	2,685	2,755	2,755	2,755	2,755
Reserve Colac Bay General Total Local Reserve	32,846	26,679	26,679	26,894	27,118	27,351	27,594	27,847	19,340	19,442	19,442	19,442	19,442
	02,040	20,010	20,010										
Total Local Balance	32,846	26,679	26,679	26,894	27,118	27,351	27,594	27,847	19,340	19,442	19,442	19,442	19,442
Total Colac Bay Reserve Balance	43,267	37,493	37,493	29,268	29,549	29,842	30,147	30,465	22,025	22,197	22,197	22,197	22,197

#### Recommendation

That the Colac Bay Community Development Area Subcommittee:

a) Receives the report titled "Council Report" dated 13 October 2017.

### **Attachments**

There are no attachments for this report.



# Financial Report to Colac Bay Community Development Area Subcommittee for the year ended 30 June 2017

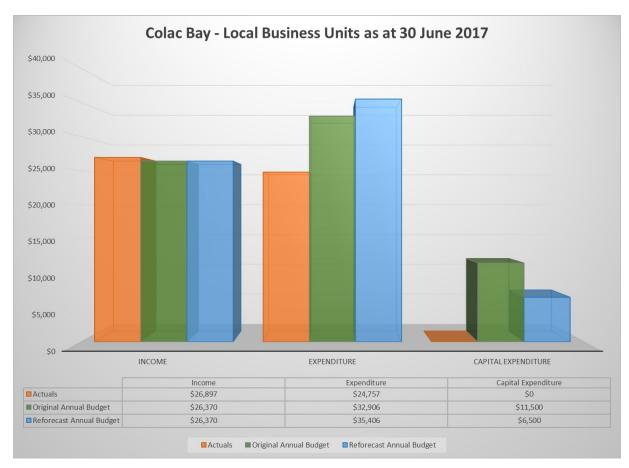
**Record No:** R/17/8/19345

Author: Greg Erskine, Community Engineer
Approved by: Anne Robson, Chief Financial Officer

□ Decision □ Recommendation □ Information

1 These financial results are subject to review by Audit NZ in September, and therefore may change.

# Community financial performance for the year



- The graph above shows what actually happened (Actuals), what the original budget was (Original annual budget) and then what was expected to occur by year end (Reforecast annual budget) for each of the Income, Expenditure, and Capital Expenditure categories.
- The 'Reforecast' totals show the effect of unbudgeted expenditure, projects that have been put on hold or are to be completed in 2017/2018 and/or expected changes to income and operating expenditure over the year.

- 4 Monthly reports provided to you by the community engineers compared the actual YTD against reforecast YTD totals.
- Any significant variances between the 'Actual' and 'Original budget' totals are explained below. The details are provided in the attached annual report figures.

# Significant Variances to the Annual Budget

#### Income

6 Income was on track for the year.

### **Expenditure**

Although the budget was reforecast to take into account rubbish removal contract cost increases during the year the overall result was that expenditure across all business units was \$8K under the original budget. The increase in rubbish removal costs were offset from less maintenance being required than budgeted. Beautification and playground maintenance were \$3.5k less. Insurance and operational costs at the hall were \$3.4k less than budgeted.

#### **Capital Expenditure**

8 There was no capital expenditure during the year. The toilets project had been deferred and information boards was still under consultation at year end (refer to the projects list below).

# **Project List**

9 Community projects that were budgeted to be undertaken in the 2016/2017 year are in the table below.

Activity	Project Name	Financial Year	AP Budget	Actual cost	Status	Officer's Comment
Public Conveniences	Colac Bay Playground Toilets	2016/17	\$126,976	-	Deferred	Deferred due to Foreshore access issues. To be carried forward to the 2017/18 year.
Roading & Transport	Information Board	2016/17	\$5,000	-	Not started	Draft ideas to be gathered.
Roading & Transport	Footpath	2016/17	\$6,500	-	Deleted	Deleted – funds held in reserves
Roading & Transport	New Tables and beautification	2015/16	\$2,000	\$1,040	Completed	

## **Financial Considerations**

#### **Development and Financial Contributions**

10 Contributions are collected to fund community growth projects. The use of these funds are considered by Council staff when projects are in the planning stage. Certain policy and legislative requirements must be met before these contributions can be applied to projects.

11 The total balance of Parks and Reserves Development and Financial contributions for your community to 30 June 2017 is \$34,996.

#### Reserves

12 Interest has been allocated to the reserve accounts. Interest is calculated on the average balance of the reserves for the year at an interest rate of 3.27%. The budgeted interest rate was 4.19%.

# **Colac Bay Schedule of Reserve Balance**

		Actual June - 016	Transfers To/(From)	Actual June -017
Community Centre				
Operating Account				
Comm Centres Colac Bay - OPR	88709	6,924.73	3,495.59	10,420.32
		6,924.73	3,495.59	10,420.32
Community Centre Total		6,924.73	3,495.59	10,420.32
Local				
Reserve Account				
Colac Bay General	87817	29,424.01	3,422.35	32,846.36
		29,424.01	3,422.35	32,846.36
Local Total		29,424.01	3,422.35	32,846.36
Total Colac Bay Reserves		36,348.74	6,917.94	43,266.68

### Recommendation

That the Colac Bay Community Development Area Subcommittee:

a) Receives the report titled "Financial Report to Colac Bay Community Development Area Subcommittee for the year ended 30 June 2017" dated 16 October 2017.

### **Attachments**

Α Colac Bay Annual Report figures for the year ended 30 June 2017 U

Page 1 of 3

### **Colac Bay - Financial Report**

or the Period Ended June 2017

:4-Aug-2017 3:33 pm

#### 2016/2017 Financial Year

<u>Annual                                   </u>	<u>Department</u>		Year to Date	Year to Date	%Variance
<u>Budget</u>			<u>Actuals</u>	<u>Budget</u>	
	Income				
(7,786.00)	22707.11171	Rates - Collected	(7,715.27)	(7,786.00)	99.09%
(298.00)	22707.19151	Internal - Interest on Reserve	(1,001.74)	(298.00)	336.15%
(70.00)	22707.19171	Internal Rates Income	(70.69)	(70.00)	100.99%
70.00	22707.19175	Internal Rates offset	0.00	70.00	0.00%
(8,084.00)		_	(8,787.70)	(8,084.00)	108.70%
	Expenditure				
200.00	22707.21311	Material Damage Insurance	104.81	200.00	52.41%
4,510.00	22707.31538	Street Litter Bins	6,358.43	4,510.00	140.99%
2,000.00	22707.31542	General Projects	1,040.00	2,000.00	52.00%
2,563.00	22707.35214	Maint - General	1,962.65	2,563.00	76.58%
2,500.00	22707.41118	Depn - Improvement	1,750.00	2,500.00	70.00%
513.00	22707.43346	Internal - Work scheme service	460.00	513.00	89.67%
12,286.00			11,675.89	12,286.00	95.03%
4,202.00	Net Operating	(Surplus)/Deficit	2,888.19	4,202.00	
	Capital Move	ments			
5,000.00	22707.65171	Improvements - Acq LOS	0.00	5,000.00	0.00%
6,500.00	22707.65173	Improvements - Renewals	0.00	6,500.00	0.00%
298.00	22707.87816	To-Colac By General Res	1,001.74	298.00	336.15%
(13,500.00)	22707.87817	Ex-RVT WD Colac By General Re	(2,139.93)	(13,500.00)	15.85%
(2,500.00)	22707.99511	Add Back Non Cash Depn	(1,750.00)	(2,500.00)	70.00%
(4,202.00)		·	(2,888.19)	(4,202.00)	68.73%
0.00		_	0.00	0.00	
olac Bay- Storn	water Drainage				
<u>Annual</u>	<u>Department</u>		Year to Date	Year to Date	%Variance
<u>Budget</u>	_		<u>Actuals</u>	<u>Budget</u>	
	Income				
	00740 44474	Rates - Collected	(789.80)	(797.00)	99.10%
(797.00)	22713.11171		` '		
(8.00)	22713.19171	Internal Rates Income	(7.24)	(8.00)	90.50%
(8.00) 8.00			(7.24) 0.00	8.00	0.00%
(8.00)	22713.19171 22713.19175	Internal Rates Income	(7.24)	• •	
(8.00) 8.00 (797.00)	22713.19171 22713.19175 Expenditure	Internal Rates Income Internal Rates offset	(7.24) 0.00 (797.04)	(797.00)	0.00% 100.01%
(8.00) 8.00 (797.00)	22713.19171 22713.19175 Expenditure 22713.31528	Internal Rates Income Internal Rates offset Rates	(7.24) 0.00 (797.04)	8.00 ( <b>797.00</b> )	0.00% 100.01% 0.00%
(8.00) 8.00 (797.00) 0.00 769.00	22713.19171 22713.19175 Expenditure 22713.31528 22713.35214	Internal Rates Income Internal Rates offset  Rates Maint - General	(7.24) 0.00 (797.04) 9.41 0.00	8.00 (797.00) 0.00 769.00	0.00% 100.01% 0.00% 0.00%
(8.00) 8.00 (797.00)	22713.19171 22713.19175 Expenditure 22713.31528	Internal Rates Income Internal Rates offset Rates	(7.24) 0.00 (797.04)	8.00 ( <b>797.00</b> )	0.00% 100.01% 0.00%
(8.00) 8.00 (797.00) 0.00 769.00	22713.19171 22713.19175 Expenditure 22713.31528 22713.35214	Internal Rates Income Internal Rates offset  Rates Maint - General	(7.24) 0.00 (797.04) 9.41 0.00	8.00 (797.00) 0.00 769.00	0.00% 100.01% 0.00% 0.00%
(8.00) 8.00 (797.00) 0.00 769.00 28.00	22713.19171 22713.19175 Expenditure 22713.31528 22713.35214 22713.43366	Internal Rates Income Internal Rates offset  Rates Maint - General	(7.24) 0.00 (797.04) 9.41 0.00 30.68	8.00 (797.00) 0.00 769.00 28.00	0.00% 100.01% 0.00% 0.00% 109.57%
(8.00) 8.00 (797.00) 0.00 769.00 28.00 797.00	22713.19171 22713.19175 Expenditure 22713.31528 22713.35214 22713.43366	Internal Rates Income Internal Rates offset  Rates Maint - General Internal Rates expense  Surplus)/Deficit	(7.24) 0.00 (797.04) 9.41 0.00 30.68 40.09	8.00 (797.00) 0.00 769.00 28.00 797.00	0.00% 100.01% 0.00% 0.00% 109.57%
(8.00) 8.00 (797.00) 0.00 769.00 28.00 797.00	22713.19171 22713.19175 Expenditure 22713.31528 22713.35214 22713.43366 Net Operating	Internal Rates Income Internal Rates offset  Rates Maint - General Internal Rates expense  Surplus)/Deficit	(7.24) 0.00 (797.04) 9.41 0.00 30.68 40.09	8.00 (797.00) 0.00 769.00 28.00 797.00	0.00% 100.01% 0.00% 0.00% 109.57% 5.03%
(8.00) 8.00 (797.00) 0.00 769.00 28.00 797.00 0.00	22713.19171 22713.19175  Expenditure 22713.31528 22713.35214 22713.43366  Net Operating	Internal Rates Income Internal Rates offset  Rates Maint - General Internal Rates expense  Surplus)/Deficit ments	(7.24) 0.00 (797.04) 9.41 0.00 30.68 40.09 (756.95)	8.00 (797.00) 0.00 769.00 28.00 797.00	0.00% 100.01% 0.00% 0.00% 109.57%

7.2 Attachment A Page 36

LILU DEGGGGGGGGGGGGGG	nac Day				
<u>Annual</u>	<u>Department</u>		Year to Date	Year to Date	%Variance
<u>Budget</u>			<u>Actuals</u>	<u>Budget</u>	
	Income				
0.00	22728.11111	Rentals	(180.00)	0.00	0.00%
(7,688.00)	22728.19115	Contribution - Ward	(7,688.04)	(7,688.00)	100.00%
(7,688.00)			(7,868.04)	(7,688.00)	102.34%
,	Expenditure		,	, , ,	
5 000 00	00700 04507		5.005.05	F 000 00	0.4.400/
5,638.00 769.00	22728.31527 22728.31542	Mowing General Projects	5,305.35 117.14	5,638.00 769.00	94.10% 15.23%
1,281.00	22728.43346	Internal - CTF Services	180.00	1,281.00	14.05%
7,688.00	22, 20, 400-40	memai on contess	5,602.49	7,688.00	72.87%
1,000.00			0,002.40	7,000.00	12.01 /
0.00	Net Operating (	Surplus)/Deficit	(2,265.55)	0.00	
	Capital Mover	ments			
0.00	22728.87816	To-Colac By General Res	2,265.55	0.00	0.00%
0.00	22120.01010	10-00lad by General Nes	2,265.55	0.00	0.00%
					0.0070
0.00			0.00	0.00	
2746 Playground - Cola	c Bav				
Annual	Department		Year to Date	Year to Date	%Variance
Budget	Department		Actuals	Budget	70 Variance
<del></del>	Income				
(1,538.00)	22746.19115	Contribution - Ward	(1,538.04)	(1,538.00)	100.00%
(1,538.00)			(1,538.04)	(1,538.00)	100.00%
	Expenditure				
1,538.00	22746.35214	Maint - General	0.00	1,538.00	0.00%
1,514.00	22746.41118	Depn - Improvement	1,513.90	1,514.00	99.99%
3,052.00			1,513.90	3,052.00	49.60%
1,514.00	Net Operating (	Surplus)/Deficit	(24.14)	1,514.00	
	Capital Mover	ments			
0.00	22746.87816	To-Colac By General Res	1,538.04	0.00	0.00%
(1,514.00)	22746.99511	Add Back Non Cash Depn	(1,513.90)	(1,514.00)	99.99%
(1,514.00)		· · · · · · · · · · · · · · · · · · ·	24.14	(1,514.00)	-1.59%
0.00			0.00	0.00	
2750 Hall - Colac Bay					
<u>Annual</u>	<u>Department</u>		Year to Date	Year to Date	<u>%Varianc∈</u>
<u>Budget</u>			<u>Actuals</u>	<u>Budget</u>	
	Income				
(718.00)	22750.11113	Hire Income	(507.84)	(718.00)	70.73%
(7,167.00)	22750.11171	Rates - Collected	(7,119.72)	(7,167.00)	99.34%
(378.00)	22750.19151	Internal - Interest on Reserve	(279.03)	(378.00)	73.82%
(8,263.00)			(7,906.59)	(8,263.00)	95.69%
	Expenditure				
2,107.00	22750.21311	Material Damage Insurance	981.56	2,107.00	46.59%
83.00	22750.21311	Public Liability Insurance	60.04	83.00	72.34%
992.00	22750.31211	Electricity	1,112.13	992.00	112.11%
4,445.00	22750.31552	Operating Costs	1,503.82	4,445.00	33.83%
0.00	22750.35112	Maint - Internal	364.43	0.00	0.00%
0.00 700.00	22750.35214 22750.41117	Maint - General	61.12 1,015.74	0.00 700.00	0.00% 145.11%
700.00 498.00	22750.41117	Depn - Furniture and Fittings Depn - Improvement	1,015.74 497.97	700.00 498.00	145.11% 99.99%
400.00	22.00.41110	Sopii improvement	401.01	400.00	33.00 /
4-Aug-2017 3:33 pm					Page 2 of 3

2750 Hall - Colac Bay					
<u>Annual</u>	<u>Department</u>		Year to Date	Year to Date	%Variance
<u>Budget</u>			<u>Actuals</u>	<u>Budget</u>	
	Expenditure				
0.00	22750.43346	Internal - Work scheme service	80.00	0.00	0.00%
258.00	22750.43366	Internal Rates expense	247.90	258.00	96.09%
9,083.00			5,924.71	9,083.00	65.23%
820.00	Net Operating (	(Surplus)/Deficit	(1,981.88)	820.00	
	Capital Move	ments			
378.00	22750.88708	To-Comm Ctr Colac Bay - OP	3,495.59	378.00	924.76%
(1,198.00)	22750.99511	Add Back Non Cash Depn	(1,513.71)	(1,198.00)	126.35%
(820.00)			1,981.88	(820.00)	-241.69%
0.00			0.00	0.00	

'4-Aug-2017 3:33 pm Page 3 of 3



### Strategic Framework 2018 - 2028 Long Term Plan

**Record No:** R/17/9/23136

Author: Nicole Taylor, Project Co-ordinator Corporate Planning Approved by: Rex Capil, Group Manager Community and Futures

□ Decision □ Recommendation □ Information

#### **Purpose**

- 1. The purpose of this report is to update Community Boards, Community Development Area Subcommittees and other local Council committees on the revised Strategic Framework that has been developed by Council for the Long Term Plan 2018-2028.
- 2. The report presents the framework for information and highlights the key changes to the Council's intended areas of focus in response to the key strategic challenges facing Southland District over the next twenty years.
- 3. The report also aims to remind members of the wider strategy work that is expected to be undertaken as part of and following the development of the 2018-2028 LTP programme to develop a proactive response to the fundamental shifts occurring in our communities and operating environment. (eg Community Futures 2040 Project / Community Leadership Planning).

#### **Background**

- 4. The Mayor and Councillors have undertaken a review of the Council's strategic planning framework following a Strategy Workshop in February 2017.
- 5. The Strategic Framework (Appendix A) is the basis on which the Long Term Plan (LTP) 2018-2028 is developed.
- 6. The framework outlines where the Council wants to be (Vision), what the end result looks like (Community Outcomes), how the Council will work (Mission) and what the Council needs to do to get there (Strategic Priorities).
- 7. The four aspects combine to explain what the Council will focus on and what it will deliver over the coming three years and beyond.

**Vision:** Southland: one community offering endless opportunities

#### **Community Outcomes:**

- Proud, connected communities that have an attractive and affordable lifestyle
  This means Southland District is a place where people have everything they need to live, work,
  play and visit; where they are connected to each other, the environment and the world outside
  Southland; and where they can enjoy a safe and fulfilling life in our unique natural environment.
- Resilient communities that leave a legacy for tomorrow

  This means Southland District is made up of strong communities that take a sustainable approach by considering the impact on the environment and the social, cultural and economic wellbeing of our communities now and in the future.

Mission: Working together for a better Southland

#### Our Approach:

- We will work in partnership with our communities
- We will constantly look for better ways
- We will work as one team

#### Strategic Priorities:

We need to provide strong community leadership and work with our communities on how to adapt so that the infrastructure, local services and regulatory functions we provide are appropriate and support the achievement of our shared vision.

#### **Our Focus**

- i. Improve how we work
- ii. Provide appropriate infrastructure/services
- iii. Make informed decisions
- iv. More people
- 8. The key changes to the framework include:
  - revised vision
  - reduction in number of community outcomes from three to two and change to wording
  - addition of approach statements under the mission statement
  - addition of strategic priorities with an overall statement supported by four key areas of focus.
- 9. While the Council has endorsed the Strategic Framework as the foundation for the Long Term Plan 2018-2028, it is still draft pending public feedback on the Community Outcomes through the draft Long Term Plan public consultation process. These will be confirmed when the Council adopts its final Long Term Plan in mid-2018.

#### **Discussion**

- 10. In considering what outcomes are wanted in the future (and therefore where Council and communities want to focus) it is useful to look at where the District is at today and some of the challenges that it faces for the future.
- 11. There are some significant shifts happening in Southland communities that will impact on who lives in Southland, where they live, how they live and what services and infrastructure they will need from Council.
- 12. Current demographic modelling indicates that the future Southland community is likely to:
  - be older (ageing population)
  - have fewer people (static or declining population forecasts with small pockets of growth)
  - live in, or, close to, larger urban centres (over smaller rural villages) for easier access to services/healthcare
  - have a higher proportion of people on fixed incomes
- 13. Changes in technology and the move towards automation/robotics/artificial intelligence also raises uncertainty around employment options in the long-term.
- 14. This raises the questions about whether Southland's communities will still need or be able to afford the same infrastructure and services that they receive now from Council, particularly as these communities come under more pressure with increased compliance and regulation requirements, increased asset replacement/renewals costs due to ageing infrastructure,

changing employment and economic conditions and the impacts of climate change and natural hazards.

- 15. As such, the key strategic challenges facing Southland are around:
  - Working with communities to plan for and be realistic about what the future might hold
  - Working with communities to create great places
  - Ensuring that infrastructure that is needed to support economic and social activity within its communities is appropriate and affordable
  - Doing more with less both as a Council and a community which requires a focus not only
    on the efficiency of internal service delivery but it also requires Council to work
    collaboratively with other agencies and the community. By pooling resources across
    agencies and with the community we should be able to deliver more.
  - Being innovative and find new ways of delivering its services which reflect the changing needs of its communities and are both effective and efficient
  - Attracting and retaining people in communities with a number of the district's communities facing static or declining population.
- 16. Given this context, Council needed to develop a Strategic Framework for the 2018 LTP that defines the end-goal, recognises the strategic challenges and setting a path for Council's response. Essentially, the framework becomes the mechanism for getting alignment and channelling resources towards the end-goal.
- 17. As such Council's review of the Strategic Framework focussed on ensuring that it reflects what the current Council is wanting to achieve and clearly define what the priorities are and the expectations in terms of how the Council intends to proceed.
- 18. Because the framework provides a basis for all of Council's activities, it is used to guide elected members and officers about the Council's priorities providing direction for plans, policies and decision-making about services and activities and ensure that what happens day-to-day takes the Council towards its end-goal rather than in an opposing direction.

#### **Vision and Mission**

- 19. The vision statement "one community offering endless opportunities" has been developed from the Council's strategy workshop discussions. At the workshop Council emphasised the importance of developing a cohesive district wide approach to the way in which it sets policy, makes key decisions and manages the prioritisation and delivery of its services. It also reflects the importance of working together (across the whole district/region, with communities and with organisations who have shared issues/interests). This was seen as critical for the future and one of the best ways to face the challenges that Southland was facing given district, national and global trends.
- 20. The current vision "to have thriving, healthy Southland communities" was seen as limiting and not reflective of the need to be upfront with communities about the fact that many communities are decreasing in size. Councillors acknowledged that there was a need to have the courageous conversations about infrastructure and affordability into the future. The feeling was that Council needed to 'walk together' with its communities and help them understand the likely future issues and provide a District wide context to the decisions being made. This will support our communities to make informed choices about the future, versus Council being perceived to be making decisions in isolation to individual communities. As such, the current vision was not seen as relevant or achievable given the developing challenges.
- 21. Words like partnership and working together and looking for different opportunities came through strongly at the workshop. Council agreed that although Southland is made up of

many communities, it was important to be one community with one voice working together, particularly when advocating at the regional and national level. Council acknowledged that the district wide, one community approach is a principle which will take time to develop and deliver. It also agreed that it wasn't there yet and this is why it is a vision.

22. So why endless opportunities? Council talked about the many options that exist right now for doing things differently and being innovative, but also that those opportunities will only increase if we are working together as one community with one voice. Council also noted that it was important to communicate why people will want to come to Southland District because of the opportunities for them around lifestyle, business, community and regional strength. The opportunities wording gives a lot of leeway to link in with other initiatives such as SoRDS, tourism growth, and other developments.

#### **Our Approach**

- 23. Much of what was discussed at the strategy workshop related to "how" Council does things as much as "what" Council does in terms of activities/services/actions. Council agreed that there was a need to be clearer about a <a href="https://www.nee.gov.n
- 24. As such, a series of "Approach" statements have been added into the Council's Strategic Framework to support the Mission statement of *Working together for a better Southland:* 
  - We will work in partnership with our communities
  - We will constantly look for better ways
  - We will work as one team
- 25. These are intended to provide a steer on <u>how</u> the Council will work, where working in this way will assist Council to achieve its Vision/Community Outcomes as much as, if not more than, the specific infrastructure, services and functions it performs.

#### **Community Outcomes**

- 26. The Community Outcomes describe what the Council aims to achieve in meeting the current and future needs of our communities how we want the district to be. The Council cannot achieve these outcomes alone it will require collaboration with other agencies and the community. A strong principle is that Council needs to be part of the solution but does not have to be the solution. In fact it is important the community and appropriate agencies take the responsibility accordingly.
- 27. There was strong consensus among Councillors about what the sort of Southland they wanted to see develop. The concepts included:
  - a strong/proud/connected community
  - a community where people belong
  - building trust
  - working collaboratively with communities and other organisations across the region
  - valuing the environment
  - dealing with change.
- 28. The Council's current community outcomes have been reviewed to reflect these concepts and provide a clear direction. As a result the Council developed two outcome statements that describe more broadly the type of community we are aiming to create to paint the picture of where we want to be:

- i. Proud, connected communities that have an attractive and affordable lifestyle
- ii. Resilient communities that leave a legacy for tomorrow

#### **Strategic Priorities**

- 29. The Council has also developed a series of four Strategic Priorities into the framework which provide more context about the outcomes and how Council expects to achieve them. As a result they should also assist with prioritising Council's activities. This is the first time that the Council has defined a set of Strategic Priorities as part of this framework.
- 30. These priorities are the areas of the Council's operations where elected members want to see a change in approach or increase in focus over the triennium and beyond.
- 31. The priorities have been developed from the issues discussed by Council at the workshop and also existing initiatives. These are prefaced by a statement which reflects the purpose of local government.

Strategic Priorities - We need to provide strong community leadership and work with our communities on how to adapt to these changes so that the infrastructure, local services and regulatory functions we provide are appropriate and support the achievement of our shared vision.

#### Our focus:

- 1. Improve how we work
- 2. Provide appropriate infrastructure/services
- 3. Make informed decisions
- 4. Attract more people
- 32. These are designed to provide greater detail around Council's priorities and where the Council is focusing its efforts to achieve the community outcome. This priority setting approach means that the detail about what the "community outcome" means can be contained here rather than in high level community outcome statement.
- 33. Taken together the Vision, Community Outcomes, Mission, Approach and Strategic Priorities are intended to be able to answer the "Why" question around anything Council does.
- 34. The new Strategic Framework forms the basis for what the Council plans to focus on over the next three to ten years.
- 35. The framework has been used by the Council and officers when preparing the 2018 Long Term Plan and associated Activity Management Plan programmes, budgets and performance information.

### **Next Steps**

- 36. Community Boards, Community Development Area Subcommittees and other local committees are also asked to consider the framework in their decision-making going forward. This may be as part of budgeting processes for the 2018 LTP, wider community leadership planning or more generally as part of day-to-day operations.
- 37. Like Council, local committees are also encouraged to take a strategic perspective and critically consider the future challenges and opportunities now, and, be realistic in their planning to ensure that Council is being responsible and is preparing the ground for any hard decisions or courageous conversations that may be needed.
- 38. The Council is encouraging officers and local committees to consider what they can do differently and how they can work in with each other to help implement the strategies needed to create the vision of "one community with endless opportunities".

- 39. Council is also considering how it delivers its services and giving consideration to a strategic decision-making approach. This will consider the principle of 'Think District, Act Local' and developing overarching strategic frameworks for activity and service delivery. This approach will consider opportunities associated with appropriate and affordable levels of service, equality vs. equity of service provision, minimum standards, functional hierarchy of provision and consistency across the district.
- 40. This strategic framework approach will also inform and assist in the consideration of investment decision-making models and future rating affordability conversations Council will need to have and address related issues. The outputs from this work will be fed back to Community Boards/CDAs for comment once developed.
- 41. The Council is also in the very early stages of looking at the changes that are needed and is considering what 'big picture analytics' type work needs to be undertaken to provide better data and insights to assist with the futures thinking decisions that will need to be made.
- 42. While the Council intends to signal this in its 2018 LTP, the bulk of this work will happen over the next three years to inform a Community Futures 2040 programme. The outcomes and findings of this are expected to see fundamental changes to the way we do things and how we plan ahead of our 2021 LTP.
- 43. In the meantime, the Colac Bay Community Development Area Subcommittee are also asked to consider the long-term future issues in its decisions around budgets and programmes for 2018 LTP and to also consider how it can pitch in to support the Council's long-term strategy.

#### Recommendation

That the Colac Bay Community Development Area Subcommittee:

a) Receives the report titled "Strategic Framework 2018 - 2028 Long Term Plan" dated 9 October 2017.

#### **Attachments**

A SDC Strategic Framework (10 Year Plan 2018-2028)\_For Local Agendas <u>U</u>

### SDC STRATEGIC FRAMEWORK (10 Year Plan 2018-2028)

Vision: Where we wan	to be	Southland – one community offering endless o	pportunities				
Where we wan  Community Ou  What end resul  community	tcomes: t looks like for our	1. Proud, connected communities that have a This means Southland District is a place where play and visit; where they are connected to eac Southland; and where they can enjoy a safe and	ything they need to live, work, ronment and the world outside	1	made up of stro pact on the envi	ng communities that take a sustainable ronment and the social, cultural and economic	
Mission: How we will go	about our role	Working together for a better Southland					
Our Approach: The way we ap	Ma will work in months on his with any assure		- Find ways to make it easy to Southland - Be open to and look for new Find efficiencies and don't well Regularly review activities, so ensure efficient and effectives and adapt to characteristic Poevelop other revenue stream Maximise returns from exist Look at initiatives to bring me Southland - Collaborate with others to define the solution with the solution of		o business with Council and in vays of doing things ste money or resources vices, assets and contracts to management and delivery gs that are needed and that will ens to supplement rates g investments re people and business to	We will work as one team  Focus on what is best for Southland's communities  Understand district and local responsibilities  Clearly define roles at the political and operational levels everyone knows what is expected of them  Trust each other  Ensure we act as "we" not "me"  Do the things we say we will and be accountable  Deal with any problems honestly and up-front and admit learn from our mistakes  Fix problems rather than assign blame  Make the best use of the skills and expertise our people and seek external help when we need to  Build our team capabilities  Look out for each other and our health and safety	
The challenge:		Fundamental shifts are occurring in our commu	ınities affecting w			est achieve our	shared vision.
Strategic Priori What we need ensure that we communities ar informed decisi where we are n shared vision.	to focus on to and our e making ons to move from	We need to provide strong community leaders provide are appropriate and support the achie  1. Improve how we work  Ensuring that the business of Council is running efficiently and effectively and finding ways to do more with less. Key aspects include:  - Operate in a financially responsible manner  - Continue to adapt - Doing what we say we will - Business improvement work - Ease of doing business - Significant projects managed effectively - Community partnerships - Culture - Focus on customer support	Ensuring that vand services the current and fur aspects include - Ensuring in cost-effection over the lote - Ensuring leter - Considering and best user - Considering delivery oper - Getting good information - Considering planning (nand climate - Better under the considering of the considering planning (nand climate - Better under the current services and	ropriate infrastructure/services we are providing infrastructure that are fit for purpose for ture community needs. Key e: frastructure and services are tively and efficiently managed ing-term gislative / regulatory compliance g environmental sustainability se of natural resources g alternative asset / service	3. Make informed decisions  Ensuring that we have what is r good decisions. Key aspects inci- Building resilient community en partnership activities and o communication Working regionally and coll Community governance and representation review Developing community lead	eeded to make ude: ies gagement and pen aborating	4. More people  Ensuring that we build great local places whe people want to live and supporting new development opportunities that will help attract more people to Southland. Key aspectinclude:  - Working with the community to create great local places  - Helping to build strong communities  - Supporting Southland Regional Development Strategy initiatives:  - Tourism (destination creation, management, marketing)  - Aquaculture  - Primary sector extension  - Digital connectivity

SDC STRATEGIC FRAMEWORK 140/15/4/18 R/17/5/11638



### Local Budgets for the Long Term Plan 2018-28

**Record No:** R/17/10/23615

Author: Greg Erskine, Community Engineer
Approved by: Anne Robson, Chief Financial Officer

 $\square$  Decision  $\boxtimes$  Recommendation  $\square$  Information

#### **Purpose**

1 To set local budgets for 2018-2028 and propose rates for the year commencing 1 July 2018.

### **Executive Summary**

- This report provides an overview of the local activities and services for Colac Bay for 2018-2028 which are provided under the governance of the Colac Bay Community Area Development (CDA) subcommittee. The report details the estimated costs of these activities over the 10 years as well as the draft rates.
- The draft budgets will be incorporated into the Council's draft Long Term Plan (LTP) 2018-2028 which will be released for consultation in March 2018. Once the plan is finalised (and subject to any changes resulting from submissions), the budgets shown for 2018/2019 will be used to set rates for the year beginning 1 July 2018 (referred to as LTP year 1).
- The information in this report and its attachments, has been sourced from previous discussions between the committee and community partnership leader/community engineer along with Activity Management Plans (AMPs) that officers have prepared. The AMPs contain more detail about the activities and expenditure requirements.

#### Recommendation

That the Colac Bay Community Development Area Subcommittee:

- a) Receives the report titled "Local Budgets for the Long Term Plan 2018-28" dated 17 October 2017.
- b) Determines that this matter be recognised as not significant in terms of Section 76 of the Local Government Act 2002.
- c) Determines that it has complied with the decision-making provisions of the Local Government Act 2002 to the extent necessary in relation to this decision; and in accordance with Section 79 of the Act determines that it does not require further information, further assessment of options or further analysis of costs and benefits or advantages and disadvantages prior to making a decision on this matter.
- d) Recommends to Council that the following rates and charges (including GST) for the year commencing 1 July 2018 be included in the 2018-2028 Long Term Plan.

RateRate GST inclusiveColac Bay CDA rate\$11,596Colac Bay Hall rate\$8,471

e) Requests Council sets the fees and charges (including GST) for the year commencing 1 July 2018 as follows:

#### **Colac Bay Hall**

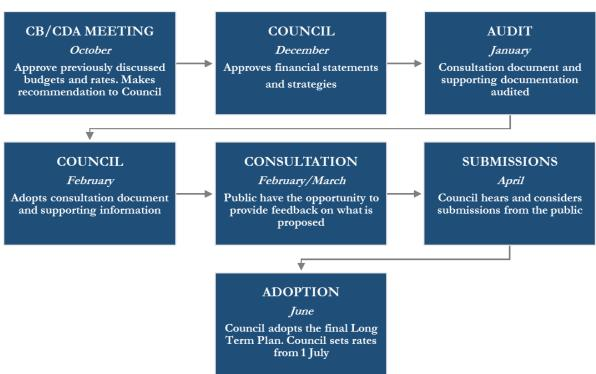
Fee Description	Fee (GST Incl)
Funerals	\$100.00
Cabaret, Socials, Weddings	\$120.00
Bowls - Night	\$40.00
Bowls - Afternoon and night	\$50.00
Main hall (Per hour)	\$10.00
Chairs (Each)	\$5.00
Tables (Each)	\$10.00
Bond (no GST)	\$200.00

f) Identifies any issues/priority projects for the local area that need to be included in the 2018-2028 Long Term Plan consultation process to encourage feedback from the local community (to be discussed at the meeting, and advised if any).

#### **Background**

- The LTP is adopted every three years and provides the community with information on the role, scope, service level and priority of Council activities for 10 years.
- In preparing the LTP budgets and programmes, Council reviews its strategic direction, various policies and AMPs. The Council also develops a series of assumptions about the environment that it expects to operate in during the 10 year period. Council summarises this information in a document for consultation with the community.
- The LTP Consultation Document is released to the public in March 2018 and the community has an opportunity to provide feedback on the proposed plan. Council will decide on any changes to the draft plan before it is adopted in June 2018.
- 8 Year 2 and 3 of the LTP are used as the basis for the Annual Plan's for those years.

#### Overview of the Process



- 9 The separate Strategic Framework paper on the committee agenda outlines some of the significant changes predicted in Southland communities and the Council's operating environment in the future that will impact on our activities, services and rates affordability in the future.
- 10 Council has been discussing these changes as part of the development of the 2018 LTP and the implications in terms of affordability and appropriateness of Council services for the community in the future.
- However, in order to be able to engage in a meaningful way with the community about the issues and options, Council has identified a need to gather better information to inform choices and develop a more strategic approach to responding to these issues across the District.

- As such, as part of the 2018 LTP, Council is looking to begin developing this information over the next three years to inform these conversations ahead of the 2021 LTP, where specific choices and decisions will need to be made.
- In the interim, the 2018 LTP is going to be a transitional plan, where budgets and work programmes are generally expected to be similar to previous years except in areas where there is legislative or regulatory compliance requirements, outstanding issues that need to be addressed or where work is needed to progress the Council's strategic priorities (see diagram below).
- 14 This is expected to enable Council to start working on the more strategic/fundamental issues facing Southland in the future and get better information and analysis to assist the Council and communities to make informed decisions about how to adapt to these changes as part of the 2021 LTP and beyond.

## THE 2018 LTP STORY Transitioning from 2018 to 2021 - What We Need To Do

#### 2018 LTP 2021 LTP What we need to do in the meantime · Business largely as usual Community future options/strategy Developing an integrated district-wide community future spatial planning • Legislative + regulatory compliance (e.g. Land and Water model that takes account of: · Community plan implementation · Settlement patterns (work, live, play), infrastructure, economy, cultural · Decisions around heritage, natural resources, natural hazards, biodiversity & habitat protection, · Focus on needs vs wants and investment/retreat (what we will natural character, landscape & amenity, and open space consider opportunity cost do differently and what we will · Demographic and population change · Dealing with outstanding issues and won't do given the future we · Socio economic conditions and change are planning for) · Getting business fit · Climate change - modelling local impacts and understanding global · Affordability analysis and testing · Understand SoRDS role impacts · Land and water plan implications • Deal with immediate / emerging · Future scenario work · Minimum/consistent LoS issues (options around visitor · Rates sustainability facilities and freedom camping) · Clarify local v district decisions Open space strategy implementation (including visitors/freedom camping) KPI simplify · Community leadership planning · Consider what approach · Governance review - decision-making processes etc community wants from Council · LoS review "core" or wider "community · Asset information and management - data futures/leading · Review Depreciation - review as a way to appropriately fund renewals (given asset life data and forecasting) · Heritage Preservation decisions

As such each local committee (community board, CDA and water supply subcommittee) should also be aware that while the 2018 LTP has minimal change, there is likely to be a fuller review of activities and services and what is 'fit for purpose' and how they are funded over the next three years. As part of the process, local committees will have an opportunity be involved in this work.

#### **Issues**

#### **District Wide**

There are a number of district-wide issues which Council has been considering as part of the 2018 LTP that local committees should also be aware of. The key issues that have a link to local budgeting processes are detailed below.

#### Open Spaces

17 The Council has recently commissioned a report reviewing its open spaces (parks, reserves, playgrounds, picnic/rest areas, playgrounds, playing fields etc) across the District. The review found that there was a significant amount of work needed if Council is to address the gap between the vision and objectives set by the Council's Open Space Strategy and the current state

of these spaces. The Council considers that a more strategic approach is necessary to managing open spaces but has not decided on the way in which this will be done. Officers are currently working through the report and assessing what can be done and when to close this gap. It is expected that this work, along with recommendations about priority areas and levels of service will be completed during 2018/2019. This will then enable Council to make decisions about how it would like to progress. In the meantime it is worth community boards and community development area subcommittees being aware that any changes may affect the types of decisions that are made for the open spaces in their local area and potentially how this may need to be funded.

#### Freedom Camping

Freedom Camping is another area where Council is considering taking a more district-wide strategic approach. It is developing a freedom camping strategy that will set the direction for future decision making about what is appropriate for Southland and where that may be. It is expected that Council will be in a position to consult with communities during 2018 about any changes.

#### Land and Water Plan

The implementation of the Water and Land Plan (Plan) by Environment Southland will result in higher costs for the Council, particularly in the wastewater and stormwater activities. Although what is actually needed to comply with the Plan is not yet known an estimate of the potential change to operational and capital costs has been included in the LTP. This is a combination of monitoring costs and additional infrastructure needed to improve discharges from these activities. The water activity may be impacted when additional water is required.

#### Revenue and Financing Policy

As part of the review of the Revenue and Financing Policy, Council is considering the most appropriate way to rate for library services across the district (along with a number of other changes to rates which are set at the district-level). Under the current policy the rates for the library activity are collected from a combination of some local communities and the district at large. The Council is considering whether the activity should only be funded from the district at large, given the greater proportion of residents now accessing library services online. If this occurs then some local rates will be reduced and the costs will be included in the District General rate. The draft policy including this information will be consulted on and the public will have opportunity to provide feedback.

#### Community Leadership Plans

Our communities will be finishing the Community Leadership Planning process with their community partnership leaders over the plan period. While this process looks a lot wider than simply the Council's activities and services, there may be initiatives or programmes that come out that fit within the local committee's areas of responsibility. Council is encouraging local committees to deal with these as they arise through the annual budgeting process (via the Annual Plan) or via the unbudgeted expenditure process rather than putting aside funding in the 2018 LTP budgets for any "possibilities".

#### **Local Community Issues**

22 Key issues that the committee need to be aware of for the Colac Bay community over the next 10 years are:

- The playground equipment is budgeted for renewal in 2023/24. At this stage the Colac Bay General Reserve is budgeted to fund \$26,679 of the \$27956 project with the balance coming from ward contributions.
- The wall cladding on the hall is budgeted to be replaced in 2018/19, the reserve will be used to fund just over half with the balance drawn down from a loan over 10 years.
- The overall rate is going up \$1,469. This is principally due to the increasing rate in streetworks. Last year \$1,167 was transferred from the reserve to offset rates, this has not been done this year.

#### Local Budget Development

- 23 The draft budgets for the Colac Bay community for 2018-2028 have been prepared. Figures for these budgets have flowed out of the review of AMPs as well as discussions between local committees and community partnership leaders/community engineers over the past few months.
- The aim of this has been to ensure that all projects and changes to expenditure have been discussed prior to the budget meetings so that the meetings are focussed primarily on the rates recommendation. This approach has been taken because the LTP is audited and officers need budgets to be finalised earlier to enable to the audit to occur.
- While we are aiming to have few changes at budgets meetings, we realise that some committees may want to carry our further investigations before finalising their programme. If this is the case, we would encourage committees to keep their changes to a minimum if possible and consider whether these can be processed through the annual budget/project review (via the Annual Plan) or through the unbudgeted expenditure process.
- The objective of this budget report is to highlight issues, confirm priorities and plan expenditure and funding for the next 10 years for the CDAs consideration as part of the Council's LTP.
- If approved by Council via the LTP, the CDA subcommittee will be able to spend the Council funds allocated in accordance with the budgeted expenditure. This occurs via Council officers approving purchase orders. If the CDA wishes to spend funds that are unbudgeted, including monies from reserves, the CDA has a delegation to approve up to \$10,000 otherwise the decision will need Council approval.
- 28 In preparation for the 2018-2028 LTP, Council officers are reviewing and updating Council's various AMPs.
- Included in Attachment A (Section C) of this report is a summary of all planned projects for the Colac Bay community for the next 10 years as extracted from the draft AMPs. Copies of the full draft AMPs can be obtained by contacting the relevant Council officer who manages the asset portfolio. Summaries of Council's AMPs will also be available online throughout the duration of the LTP consultation period.
- 30 Attachment A is organised into four main sections as follows:

#### (A) Overview

This section includes details of the proposed rates for the Colac Bay community (compared to the previous year). The section also includes an overview of reserves and loans.

#### (B) Rate Type Financial Information and Activity Summary

This section is organised by rate type and is broken into four subparts:

- This part contains a graph showing income and expenditure projected over the 10 vears.
- This part contains a summary of the financial budgets. It shows the expenditure and income projected over the 10 years, the amount of rates required and the rate calculation summary.
- iii. This part shows the business unit costs making up income and expenditure for the rate type. This financial information reconciles with the rate type financial summary mentioned above (ii).
- iv. This part contains a schedule of fees and charges showing the current fee and charge (2017/2018) with a column for the committee to consider charges to be set for 2018/2019.

#### (C) Planned Projects

This section includes a list of the maintenance and capital projects planned for the Colac Bay community for the next 10 years.

Where applicable, this includes the water and wastewater programme for the community for the 10 years. The water and wastewater programme is determined and rated at Council level, but has been included for the local committee's information.

More detailed reports, outlining options for specific projects will be submitted to the subcommittee closer to the implementation dates as is appropriate.

#### (D) Appendices

The appendices contains detailed reports in support of information in the body of the report as follows:

- (i) Reserves Report - this shows the balance of every reserve the community has for each of the 10 years.
- Loan Report this shows the balance of every internal and external loan the community has for each of the 10 years.

#### **Factors to Consider**

#### **Legal and Statutory Requirements**

- The draft budgets (including details of projects) will form part of the activity statements and 31 financials in the Council's LTP 2018-2028. The LTP (and associated Consultation Document) is a requirement of the Local Government Act 2002.
- 32 There is a statutory requirement to adopt an LTP before rates can be set in accordance with the provisions of the Local Government (Rating) Act 2002.

#### **Community Views**

- Any significant issues affecting local communities may be included in the official consultation 33 document which will be publicly available from early March to mid April 2018. The consultation document will be posted out to each household throughout the District.
- The broader local budgets for all the communities will be summarised in the financial projections 34 which will be available as background information to the public consultation.
- *35* Local committees are also asked to advise officers of any local issues/projects that they would like to be highlighted in the consultation material where they are wanting to

## encourage feedback from the local community or let the community know of any significant projects.

Any submissions received from the public on local issues will be forwarded to the relevant community partnership leader (and Chairperson and subcommittee if required) for comment. As a result of the submission process, amendments may be made prior to Council formally adopting the finalised LTP by 30 June 2018.

#### **Costs and Funding**

37 The financial considerations are set out in Attachment A of this report. Key financial aspects to be aware of include:

#### **Stormwater Monitoring Costs**

38 Stormwater budgets have been increased from 2019/2020 to reflect expected monitoring costs following discussions with Environment Southland on draft resource consent conditions. The implementation of the Water and Land Plan is expected to increase these costs.

#### Assumptions

- 39 In preparing the 10 year forecasts, the Council has used a number of assumptions as follows:
  - Estimates are built from the levels of service desired by the community.
  - Estimates have been included for expected costs in relation to the Water and Land Plan.
  - Interest has not yet been included in the projected reserve balances for the 10 years of the plan. Once the budgets have been finalised, interest will be calculated and transferred directly to the relevant reserves (later in 2017).
  - The estimates include an allowance for price level changes (inflation) which is a financial reporting requirement. For the plan inflation has been assumed at between 2-2.8% per annum.
  - Interest on borrowings has been charged at 4.65% per annum.
  - No allowance has been made in the estimates for any possible increases in contract rates for contracts being re-tendered.
  - Reserves used to fund project/capital work where possible rather than internal loans.
  - Where loan funding is required for key community projects, it is assumed that these loans will be obtained internally in the first instance.

#### **Policy Implications**

The report is a summary of plans prepared in respect to all of the services the CDA intends to provide in the Colac Bay community during the 10 year period from 1 July 2018 to 30 June 2028. The information including the estimates will be incorporated in the draft 2018 LTP Consultation Document and final LTP 2018-2028.

#### **Analysis**

#### **Options Considered**

The community partnership leader has discussed with the committee the projects to be included in the LTP and the remaining budgets have been reviewed and updated by the community engineer.

#### **Analysis of Options**

Option 1 – Accept the estimates as proposed in this report

Advantages	Disadvantages
Enables the LTP to be complied and audited with the set timeframe	None identified
• Rates recommendation to Council is finalised.	
Budgets and project estimates can be updated or reviewed annually as part of the Annual Plan budgeting process (or approved via unbudgeted expenditure process).	

Option 2 – Amend the estimates proposed in the report

Advantages	Disadvantages								
Changes can be made to the LTP budgets.	• Rates requirement may need to be recalculated.								
	May impact the delivery of the LTP within the set timeframe.								

#### **Assessment of Significance**

The decision to be made by CDA is not likely to be a significant decision on its own under the Council's Significance and Engagement Policy. However, the LTP (into which the committee's budgets are incorporated) is considered significant and will be consulted on in March/April 2018.

#### **Recommended Option**

43 Option 1 Accept the estimated reports as proposed in this report.

#### **Next Steps**

44 The draft 10 year budgets and rating information for 2018-28 for the Colac Bay CDA subcommittee will be included in the draft LTP financial information for confirmation by Council in February 2018 and consultation through March-April 2018.

#### **Attachments**

A Colac Bay Estimates and Local Activity Plan Information for the Draft Long Term Plan (LTP) 2018-2028 (Attachment A) <u>J</u>

#### A. OVERVIEW

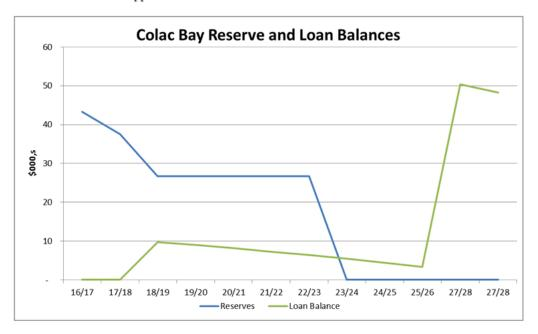
#### Rates

The following table summarises the percentage rates change compared to the previous three years (GST inclusive).

Rate		Budget		Proposed LTP
	15/16	16/17	17/18	18/19
Colac Bay CDA Rate	\$9,628	\$9,870	\$10,127	\$11,596
Per Unit	\$85.20	\$88.92	\$90.42	\$103.54
% Increase/(decrease)	(0.35%)	2.52%	2.60%	14.51%
Colac Bay Hall Rate	\$8,085	\$8,242	\$8,471	\$8,471
Per Unit	\$55.00	\$54.95	\$56.47	\$56.10
% Increase/(decrease)	8.98%	1.95%	2.78%	0.00%

#### Reserves and Loans

The graph below shows the projected balances of reserves and loans for the Colac Bay CDA. These figures have been calculated taking into account the budgets which have been prepared and staff recommendations on whether projects should be funded by reserves or loans. A detailed breakdown of the reserves and loans held is included in the Appendices 1 and 2.

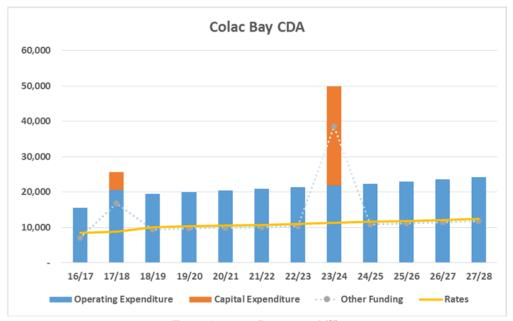


#### B. RATE TYPE FINANCIAL INFORMATION AND ACTIVITY SUMMARY

#### 1.1 Colac Bay CDA Rate Overview

This section details the budgets and rates required. Please note the numbers below are GST exclusive.

The graph and table below is a financial summary of the business units making up this rate.



Expenditure and Rates (excl GST)

<sup>\*</sup>Other Funding includes transfer to/from reserves, loans, internment fees, rentals etc

#### 1.2 Colac Bay CDA Rate - Financial Summary and Rates Calculation

	Actuals 2016/2017	Budget 2017/2018	Forecast 2018/2019	Forecast 2019/2020	Fore cast 2020/2021	Forecast 2021/2022	Forecast 2022/2023	Forecast 2023/2024	Forecast 2024/2025	Forecast 2025/2026	Forecast 2026/2027	Forecast 2027/2028
Operating Expenditure Capital Expenditure	(18,832)	(24,831) (5,000)	(23,314)	(23,119)	(22,032)	(22,482)	(22,963)	(24,780) (27,956)	(25,702)	(26,288)	(26,884)	(27,271)
Non Cash Expenditure	3,264	4,264	3,764	3,139	1,614	1,614	1,614	2,919	3,296	3,296	3,296	3,046
Total Expenditure	(15,568)	(25,567)	(19,550)	(19,980)	(20,418)	(20,868)	(21,349)	(49,817)	(22,406)	(22,992)	(23,588)	(24,225)
Less Funding												
Net Reserve Movements Other Income	(3,422) 10,486	6,167 10,594	9,466	9,674	9,886	10,104	10,337	26,679 11,862	10,850	11,132	- 11,421	11,729
Total Funding	7,063	16,761	9,466	9,674	9,886	10,104	10,337	38,541	10,850	11,132	11,421	11,729
Total Rates Required	8,505	8,806	10,084	10,306	10,532	10,764	11,012	11,276	11,556	11,860	12,167	12,496
GST	1,276	1,321	1,513	1,546	1,580	1,615	1,652	1,691	1,733	1,779	1,825	1,874
Rate (including GST)	9,781	10,127	11,597	11,852	12,112	12,379	12,664	12,967	13,289	13,639	13,992	14,370
\$ Increase/(Decrease) % Increase/(Decrease)		346 3.54%	1,470 14.51%	255 2.20%	260 2.19%	267 2.20%	285 2.30%	304 2.40%	322 2.48%	350 2.63%	353 2.59%	378 2.70%

Calculation of Rates					
Rate Type	Basis of Rate	2017/2018 Actual Rate	2018/2019 Proposed	Variance	Total Rates Required
Colac Bay Community Development Area Rate (1.00)	FixedCharge	90.42	103.54	13.12	11,596
					11,596

#### 1.3 Colac Bay CDA - Business Unit Financial Summary

Operating Expenditure	Actuals	Budget	Forecast	Forecast	Forecast	Forecast	Forecast	Forecast	Forecast	Forecast	Forecast	Forecast
	2016/2017	2017/2018	2018/2019	2019/2020	2020/2021	2021/2022	2022/2023	2023/2024	2024/2025	2025/2026	2026/2027	2027/2028
Operating Expenditure												
Beautification - Colac Bay	5,602	7,888	7,888	8,061	8,238	8,420	8,614	8,820	9,041	9,276	9,517	9,774
Colac Bay- Stormwater Drainage	40	818	822	840	858	878	898	919	941	967	992	1,019
Playground - Colac Bay	1,514	4,014	3,092	2,794	2,762	2,798	2,837	4,184	4,605	4,652	4,700	4,751
Street Works - Colac Bay	11,676	12,111	11,512	11,424	10,174	10,386	10,614	10,857	11,115	11,393	11,675	11,727
Total	18,832	24,831	23,314	23,119	22,032	22,482	22,963	24,780	25,702	26,288	26,884	27,271
Non Cash Expenditure												
Playground - Colac Bay	(1,514)	(1,514)	(1,514)	(1,181)	(1,114)	(1,114)	(1,114)	(2,419)	(2,796)	(2,796)	(2,796)	(2,796)
Street Works - Colac Bay	(1,750)	(2,750)	(2,250)	(1,958)	(500)	(500)	(500)	(500)	(500)	(500)	(500)	(250)
Total	(3,264)	(4,264)	(3,764)	(3,139)	(1,614)	(1,614)	(1,614)	(2,919)	(3,296)	(3,296)	(3,296)	(3,046)
Total Operating Expenditure	15,568	20,567	19,550	19,980	20,418	20,868	21,349	21,861	22,406	22,992	23,588	24,225
Capital Expenditure												
	Actuals	Budget	Forecast	Forecast	Forecast	Forecast	Forecast	Forecast	Forecast	Forecast	Forecast	Forecast
Capital Expenditure	2016/2017	2017/2018	2018/2019	2019/2020	2020/2021	2021/2022	2022/2023	2023/2024	2024/2025	2025/2026	2026/2027	2027/2028
Street Works - Colac Bay	_	5,000	_	_	_	-	-	-	-	-	-	
Total Capital Expenditure		5,000	-		-		-	27,956	-	-	-	
Funding Sources												
Funding Sources	Actuals 2016/2017	Budget 2017/2018	Forecast 2018/2019	Forecast	Forecast	Forecast	Forecast 2022/2023	Forecast 2023/2024	Forecast 2024/2025	Forecast 2025/2026	Forecast 2026/2027	Forecast 2027/2028
Funding Sources  Net Reserve Movements - (To/From)	Actuals 2016/2017	Budget 2017/2018	Forecast 2018/2019	Forecast 2019/2020	Forecast 2020/2021	Forecast 2021/2022	Forecast 2022/2023	Forecast 2023/2024	Forecast 2024/2025	Forecast 2025/2026	Forecast 2026/2027	Forecast 2027/2028
Net Reserve Movements - (To/From)	2016/2017											
Net Reserve Movements - (To/From) Beautification - Colac Bay Colac Bay- Stormwater	2016/2017 2,266											
Net Reserve Movements - (To/From) Beautification - Colac Bay Colac Bay- Stormwater Drainage	2016/2017 2,266 757							2023/2024				
Net Reserve Movements - (To/From) Beautification - Colac Bay Colac Bay- Stormwater Drainage Playground - Colac Bay	2016/2017 2,266 757 1,538	2017/2018					2022/2023 - - -	2023/2024				
Net Reserve Movements - (To/From) Beautification - Colac Bay Colac Bay- Stormwater Drainage Playground - Colac Bay Street Works - Colac Bay	2016/2017 2,266 757 1,538 (1,138)	2017/2018 (6,167)					2022/2023 - - -	2023/2024 - - (26,679) -				
Net Reserve Movements - (To/From) Beautification - Colac Bay Colac Bay- Stormwater Drainage Playground - Colac Bay Street Works - Colac Bay Total	2016/2017 2,266 757 1,538 (1,138)	2017/2018 (6,167)					2022/2023 - - -	2023/2024 - - (26,679) -				
Net Reserve Movements - (To/From) Beautification - Colac Bay Colac Bay- Stormwater Drainage Playground - Colac Bay Street Works - Colac Bay Total Other Income	2016/2017 2,266 757 1,538 (1,138) 3,422 (7,868) (7)	2017/2018 - - (6,167) (7,888)	2018/2019	2019/2020	2020/2021	2021/2022 - - - - -	2022/2023	2023/2024 - - (26,679) - (26,679)	2024/2025 - - - - -	2025/2026 - - - - -	2026/2027 - - - - -	2027/2028
Net Reserve Movements - (To/From) Beautification - Colac Bay Colac Bay- Stormwater Drainage Playground - Colac Bay Street Works - Colac Bay Total Other Income Beautification - Colac Bay Colac Bay- Stormwater Drainage Playground - Colac Bay	2016/2017 2,266 757 1,538 (1,138) 3,422 (7,868) (7) (1,538)	2017/2018 - - (6,167) (6,167) (7,888) - (2,500)	2018/2019	2019/2020	2020/2021	2021/2022	2022/2023	2023/2024 - - (26,679) - (26,679)	2024/2025 - - - - -	2025/2026 - - - - -	2026/2027 - - - - -	2027/2028
Net Reserve Movements - (To/From) Beautification - Colac Bay Colac Bay- Stormwater Drainage Playground - Colac Bay Street Works - Colac Bay Total Other Income Beautification - Colac Bay Colac Bay- Stormwater Drainage	2016/2017 2,266 757 1,538 (1,138) 3,422 (7,868) (7)	2017/2018 - - (6,167) (7,888)	2018/2019 (7,888)	2019/2020	2020/2021	2021/2022	2022/2023	2023/2024 - (26,679) - (26,679) (8,820)	2024/2025	2025/2026	2026/2027	2027/2028
Net Reserve Movements - (To/From) Beautification - Colac Bay Colac Bay- Stormwater Drainage Playground - Colac Bay Street Works - Colac Bay Total Other Income Beautification - Colac Bay Colac Bay- Stormwater Drainage Playground - Colac Bay	2016/2017 2,266 757 1,538 (1,138) 3,422 (7,868) (7) (1,538)	2017/2018 - - (6,167) (6,167) (7,888) - (2,500)	2018/2019 (7,888)	2019/2020 (8,061) (1,613)	2020/2021 - - - - (8,238) - (1,648)	2021/2022 (8,420) (1,684)	2022/2023	2023/2024 - (26,679) - (26,679) (8,820)	2024/2025	2025/2026	2026/2027	2027/2028

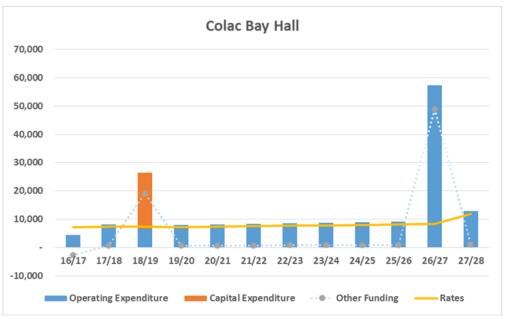
#### 1.3 Colac Bay CDA - Business Unit Financial Summary continued

Rates	Actuals 2016/2017	Budget 2017/2018	Forecast 2018/2019	Forecast 2019/2020	Forecast 2020/2021	Forecast 2021/2022	Forecast 2022/2023	Forecast 2023/2024	Forecast 2024/2025	Forecast 2025/2026	Forecast 2026/2027	Forecast 2027/2028
Rates Colac Bay- Stormwater	(790)	(818)	(822)	(840)	(858)	(878)	(898)	(919)	(941)	(967)	(992)	(1,019)
Drainage Street Works - Colac Bay	(7,715)	(7,988)	(9,262)	(9,466)	(9,674)	(9,886)	(10,114)	(10,357)	(10,615)	(10,893)	(11,175)	(11,477)
Total Rates	(8,505)	(8,806)	(10,084)	(10,306)	(10,532)	(10,764)	(11,012)	(11,276)	(11,556)	(11,860)	(12,167)	(12,496)

#### 2.1 Colac Bay Hall Rate Overview

This section details the budgets and rates required. Please note the numbers below are GST exclusive.

The graph and table below is a financial summary of the business units making up this rate.



Expenditure and Rates (excl GST)

\*Other Funding includes transfer to/from reserves, loans, internment fees, rentals etc

\*\* Other funding as a negative is the result of transfers to reserves

#### 2.2 Colac Bay Hall Rate - Financial Summary and Rates Calculation

	Actuals 2016/2017	Budget 2017/2018	Forecast 2018/2019	Forecast 2019/2020	Forecast 2020/2021	Forecast 2021/2022	Forecast 2022/2023	Forecast 2023/2024	Forecast 2024/2025	Forecast 2025/2026	Forecast 2026/2027	Forecast 2027/2028
Operating Expenditure Capital Expenditure	(5,925)	(8,828)	(7,582) (20,000)	(8,727)	(8,854)	(8,927)	(8,723)	(8,454)	(8,610)	(8,780)	(57,026)	(11,353)
Loans Repaid Non Cash Expenditure	- 1,514	- 725	1,064	(612) 1,314	(641) 1,314	(671) 1,258	(703) 915	(736) 500	(771) 500	(808) 500	(846) 500	(1,931) 500
Total Expenditure	(4,411)	(8,103)	(26,518)	(8,025)	(8,181)	(8,340)	(8,511)	(8,690)	(8,881)	(9,088)	(57,372)	(12,784)
Less Funding Loans Raised	-	-	7,601	-	-	-	-	-	-	-	48,074	-
Net Reserve Movements Other Income	(3,496) 787	(394) 1,131	10,814 737	753	770	- 787	805	824	845	867	889	913
Total Funding	(2,709)	737	19,152	753	770	787	805	824	845	867	48,963	913
Total Rates Required	7,120	7,366	7,366	7,272	7,411	7,553	7,706	7,866	8,036	8,221	8,409	11,871
GST	1,068	1,105	1,105	1,091	1,112	1,133	1,156	1,180	1,205	1,233	1,261	1,781
Rate (including GST)	8,188	8,471	8,471	8,363	8,523	8,686	8,862	9,046	9,241	9,454	9,670	13,652
\$ Increase/(Decrease) % Increase/(Decrease)		283 3.46%	0 0.00%	-108 (1.28%)	160 1.91%	163 1.92%	176 2.03%	184 2.08%	196 2.16%	213 2.30%	216 2.29%	3,981 41.17%

Calculation of Rates					
Rate Type	Basis of Rate	2017/2018 Actual Rate	2018/2019 Proposed	Variance	Total Rates Required
Colac Bay Hall (1.00)	UnitCharge	56.47	56.10	-0.36	8,471
					8,471

#### 2.3 Colac Bay Hall - Business Unit Financial Summary

Operating Expenditure	Actuals 2016/2017	Budget 2017/2018	Forecast 2018/2019	Forecast 2019/2020	Forecast 2020/2021	Forecast 2021/2022	Forecast 2022/2023	Forecast 2023/2024	Forecast 2024/2025	Forecast 2025/2026	Forecast 2026/2027	Forecast 2027/2028
Operating Expenditure	2010/2017	2017/2010	2010/2019		2020/2021	2021/2022	2022/2023	2023/2024	2024/2023		2020/2021	202112020
Hall - Colac Bay	5,925	8,828	7,582	8,727	8,854	8,927	8,723	8,454	8,610	8,780	57,026	11,353
Total	5,925	8,828	7,582	8,727	8,854	8,927	8,723	8,454	8,610	8,780	57,026	11,353
Non Cash Expenditure Hall - Colac Bay	(1,514)	(725)	(1,064)	(1,314)	(1,314)	(1,258)	(015)	(500)	(500)	(500)	(500)	(500)
_	(1,514)	(725)	(1,064)	(1,314)	(1,314)	(1,258)	(915) (915)	(500)	(500)	(500)	(500)	(500)
Total	4,411	8,103	6,518	7,413	7,540	7,669	7,808	7,954	8,110	8,280	56,526	10,853
Total Operating Expenditure	4,411	0,103	0,310	1,413	7,340	1,009	1,000	1,934	0,110	0,200	30,320	10,033
Capital Expenditure	Actuals 2016/2017	Budget 2017/2018	Forecast 2018/2019	Forecast 2019/2020	Forecast 2020/2021	Forecast 2021/2022	Forecast 2022/2023	Forecast 2023/2024	Forecast 2024/2025	Forecast 2025/2026	Forecast 2026/2027	Forecast 2027/2028
Capital Expenditure												
Hall - Colac Bay	-	-	20,000	-	-	-	-	-	-	-	-	-
Total Capital Expenditure			20,000	-	-	-				-	-	-
Loans Movement												
	Actuals 2016/2017	Budget 2017/2018	Forecast 2018/2019	Forecast 2019/2020	Forecast 2020/2021	Forecast 2021/2022	Forecast 2022/2023	Forecast 2023/2024	Forecast 2024/2025	Forecast 2025/2026	Forecast 2026/2027	Forecast 2027/2028
Loans Raised	2010/2017	2017/2010		2013/2020	2020/2021	2021/2022	2022/2023	2023/2024	2024/2023	2023/2020	2020/2021	202112020
Hall - Colac Bay	-	-	(7,601)	-	-	-	-	-	-	-	(48,074)	-
Total	-	-	(7,601)	-	-	-	-	-	-	-	(48,074)	
Total Loans Movement	-	-	(7,601)	612	641	671	703	736	771	808	(47,228)	1,931
Funding Sources												
Net Reserve Movements - (To/From)	Actuals 2016/2017	Budget 2017/2018	Forecast 2018/2019	Forecast 2019/2020	Forecast 2020/2021	Forecast 2021/2022	Forecast 2022/2023	Forecast 2023/2024	Forecast 2024/2025	Forecast 2025/2026	Forecast 2026/2027	Forecast 2027/2028
Hall - Colac Bay	3,496	394	(10,814)	-	-	-	-	-	-	-	-	-
Total	3,496	394	(10,814)		-							-
Other Income												
Hall - Colac Bay	(787)	(1,131)	(737)	(753)	(770)	(787)	(805)	(824)	(845)	(867)	(889)	(913)
Total	(787)	(1,131)	(737)	(753)	(770)	(787)	(805)	(824)	(845)	(867)	(889)	(913)
Total Funding Sources	2,709	(737)	(11,551)	(753)	(770)	(787)	(805)	(824)	(845)	(867)	(889)	(913)
Rates	Actuals 2016/2017	Budget 2017/2018	Forecast 2018/2019	Forecast 2019/2020	Forecast 2020/2021	Forecast 2021/2022	Forecast 2022/2023	Forecast 2023/2024	Forecast 2024/2025	Forecast 2025/2026	Forecast 2026/2027	Forecast 2027/2028
Rates Hall - Colac Bay	(7,120)	(7,366)	(7,366)	(7,272)	(7,411)	(7,553)	(7,706)	(7,866)	(8,036)	(8,221)	(8,409)	(11,871)
Total Rates	(7,120)	(7,366)	(7,366)	(7,272)	(7,411)	(7,553)	(7,706)	(7,866)	(8,036)	(8,221)	(8,409)	(11,871)
	,	,	,	, , ,	,	,		,	, , ,	, , ,	, , ,	

#### 2.4 Colac Bay – Fees and Charges

Draft Schedule of Fees and Charges	Explanations/ Comments	2017/2018 (GST incl)	2018/2019 (GST incl)
Colac Bay Hall			
Funerals		\$100.00	
Cabaret, Socials, Weddings		\$120.00	
Bowls - Night		\$40.00	
Bowls - Afternoon and night		\$50.00	
Main hall	Per hour	\$10.00	
Chairs	Each	\$5.00	
Tables	Each	\$10.00	
Bond	(no GST)	\$200.00	

#### C. COLAC BAY PLANNED PROJECTS

#### Projects for the 10 Years 2018-2028

Shows the projects the Colac Bay CDA has planned for the 10 years.

Project Description	<u>Object</u>	2018/2019	2019/2020	2020/2021	2021/2022	2022/2023	2023/2024	2024/2025	2025/2026	2026/2027	2027/2028	<u>Funding</u>
22746 Playground - Cola	с Вау											
PR0001 - A - New/replacement playground equipment	65173	-	-	-	-		27,956	-	-	-	-	Reserve s & Ward confirbut
				-			27,956					
22750 Hall - Colac Bay												
CC0050 - A - New Roof	35229	-	-	-	-	-	-	-	-	48,074	-	Loan
CC0009 - A - Replace external w all cladding	65123	20,000	-	-	-	-	-		-	-	-	Loan & Reserve
		20,000		-		-				48,074		

#### D. **APPENDICES**

**Appendix i - Reserve Report**Shows the balance of every reserve Colac Bay has for each of the 10 years.

	Opening Balance	Current Budget	Forecast Budget	2018/2019	2019/2020	2020/2021	2021/2022	2022/2023	2023/2024	2024/2025	2025/2026	2026/2027	2027/2028
Community Centre													
Operating Comm Centres Colac Bay - OPR Total Community Centre Operating	10,420	10,814	10,814	-	-	-	-	-	-	-	-	-	-
	10,420	10,814	10,814		_								
Total Community Centre Balance Local	10,420	10,814	10,814				<u> </u>						
Reserve  Colac Bay General  Total Local Reserve	32,846	26,679	26,679	26,679	26,679	26,679	26,679	26,679	-	-	-	-	
	32,846	26,679	26,679	26,679	26,679	26,679	26,679	26,679					
Total Local Balance	32,846	26,679	26,679	26,679	26,679	26,679	26,679	26,679					
Total Colac Bay Reserve Balance	43,267	37,493	37,493	26,679	26,679	26,679	26,679	26,679	-	-	-	-	-
Overall Reserve Balance:	43,267	37,493	37,493	26,679	26,679	26,679	26,679	26,679					

Attachment A Page 66

#### Appendix ii - Loan Report

Shows the balance of every internal loan Colac Bay has for each of the 10 years.

		2018/2019	2019/2020	2020/2021	2021/2022	2022/2023	2023/2024	2024/2025	2025/2026	2026/2027	2027/2028
Description	Term	Loan Balance									
Colac Bay Hall replace external hall cladding	10	9,746	8,961	8,140	7,279	6,378	5,434	4,445	3,410	2,325	1,189
Colac Bay Hall New Roof	25	-	-	-	-	-	-	-	-	48,074	47,029



# Funding of urgent repairs to roof and ridge cap at the Colac Bay hall

**Record No:** R/17/9/22007

Author: Kevin McNaught, Strategic Manager Property
Approved by: Ian Marshall, Group Manager Services and Assets

oxdot Decision oxdot Recommendation oxdot Information

#### Background.

- The lean-to roof over the supper room and the ridge cap on the main gable were identified as requiring urgent replacement to protect the interior of the hall.
- 2 Because of the urgent nature of the work, it has been completed with the knowledge of the subcommittee, however the funding for the work needs to be formally approved. The cost for the work including materials, scaffolding and labour was \$11,599.99 plus GST.

#### **Funding**

- The balance of the hall reserve at 30 June 2017 was \$10,420.32. This leaves an additional amount of \$1175.95 to be funded.
- The current operating budget for repairs and maintenance at the hall is \$4561.00 plus an insurance budget of \$2247.00. The current year's insurance premium charged to the hall is \$1130.00 which is \$1117.00 under budget.
- It is appropriate therefore that the balance funding of \$1175.95 be funded from the 2017/18 operating budgets for the hall.
- The net result of having to do this work is that any future projects at the hall are going to have be funded primarily by loans or any grants that may be obtained.

#### Recommendation

That the Colac Bay Community Development Area Subcommittee:

- a) Receives the report titled "Funding of urgent repairs to roof and ridge cap at the Colac Bay hall" dated 5 October 2017.
- b) Resolve to fund the \$11,599.99 plus GST cost from Nathan Cleaver to do the urgent lean to re-roof and ridge cap for the main gable at the Colac Bay hall be funded from the Colac Bay hall reserve and the balance from the halls 2017/18 operating budget.

#### **Attachments**

There are no attachments for this report.